Comprehensive Review

Therapeutic Role of Placebo: Evolution of a New Paradigm in Understanding Research and Clinical Practice

Laxmaiah Manchikanti, MD^{1,2}, Mark V. Boswell, MD, PhD², Alan D. Kaye, MD, PhD³, Standiford Helm II, MD⁴, and Joshua A. Hirsch, MD⁵

From: ¹Pain Management Center of Paducah, Paducah, KY; ²University of Louisville, Louisville, KY; ³LSU Health Science Center, New Orleans, LA; ⁴The Helm Center for Pain Management, Laguna Woods, CA; and ⁵Massachusetts General Hospital and Harvard Medical School, Boston, MA

Author Affiliation information on P. 375

Conflict of Interest: Dr. Manchikanti has provided limited consulting services to Semnur Pharmaceuticals, Incorporated, which is developing nonparticulate steroids. Dr. Kaye is a speaker for Depomed and Merck, Inc. Dr. Helm is a clinical investigator with Epimed and receives research support from Cephalon/Teva, AstraZeneca, and Purdue Pharma, LP. Dr. Hirsch is a consultant for Medtronic.

Address Correspondence: Laxmaiah Manchikanti, MD 2831 Lone Oak Road Paducah, KY 42003 E-mail: drlm@thepainmd.com

Disclaimer: There was no external funding in the preparation of this manuscript. Conflict of interest: Each author certifies that he or she, or a member of his or her immediate family, has no commercial association (i.e., consultancies, stock ownership, equity interest, patent/licensing arrangements, etc.) that might pose a conflict of interest in connection with the submitted manuscript.

Manuscript received: 06-15-2017 Accepted for publication: 06-29-2017

Free full manuscript: www.painphysicianjournal.com Research into interventional techniques in managing chronic spinal pain continues to be challenging, mystifying, confusing, and biased. Insight, or lack thereof, into placebo and nocebo phenomena contributes mightily to these difficulties. Unfortunately, placebo-nocebo responses are the subject of numerous controversies and challenges from not only a research perspective, but also clinical perspective. While interventionalists consider the biggest threat to interventional pain management research is inappropriate and outdated interpretation of the data, a greater problem is the misuse of the placebo response in research, with the declaration that all and everything as a placebo effect: with a misinterpretation of the nature of the placebo the, associated conclusions can be inaccurate.

Researchers have been aware of placebo and nocebo effects for decades, even though misunderstandings and misgivings continue to be seen in scientific studies. In simplistic terms, placebo and nocebo had been understood to indicate improving or worsening of symptoms that occur during treatment with placebo/nocebo drugs or modalities. However, research has demonstrated that such terminology does not necessarily reflect "true" placebo effect or nocebo response. These effects are based on numerous factors, including natural course of a disease, spontaneous remission, regression to the mean, and a multitude of other conceptual, explanatory, and moral challenges. In modern clinical research, a neutral substance called placebo has been mainly used as a comparison factor rather than being studied itself, while the nocebo response has only been minimally studied.

A major misconception involves active placebo, a concept that has been extended beyond the administration of inert substances. The definition of active placebo of an active agent given to a patient, even though the pharmacologic action of the active agent is not known to be beneficial, has been converted to conveniently change many of the treatments which are effective on their own to be defined as placebos, often leading to conclusions that none of the interventions are effective.

This review focuses on a multitude of controversies surrounding placebo and nocebo phenomena in research and clinical applications. The discussion includes a focus on unsolved, forgotten, and ignored features of placebo responses in medicine, and provides an appropriate understanding of placebo and nocebo phenomena in interventional pain management. To that effect, this review also describes therapeutic placebos, research with open placebos, and improvements in understanding clinical applications of present interventional pain management research.

Keywords: Placebo effect, nocebo response, placebo analgesia, interventional techniques, active control trials, active placebos

Pain Physician 2017; 20:363-386

nterventional techniques in managing chronic spinal pain have faced numerous challenges with numerous authors frequently concluding that the effectiveness of procedures derived from contextual or nonspecific factors, commonly referred as placebo effects (1-8). However, interventional techniques are not alone in this aspect as the effectiveness of most medical interventions have been guestioned related to placebo effects (2,3,8-21). Despite evidence for the effectiveness of interventional techniques, discordant conclusions have brought on multiple challenges related to the conduct of randomized controlled trials (RCTs) based on control design (active-control versus placebo-control) and outcomes assessments (absolute differences between 2 groups or minimum clinically important differences) with assessment of proportion of patients (4-7). The misunderstanding of the implications of placebo and nocebo effects and their role in interventional techniques is extensive and involves researchers, methodologists, and clinicians, despite overwhelming literature illustrating the role of placebo and nocebo to be different from active control. However, these concepts extend beyond honest differences of professional opinions, leading to intellectual bias, confluence of interest, and peer review bias (1,2,8,22-25). The Institute of Medicine (IOM) (22) succinctly described issues related to intellectual bias with conflicts of interest, which has led to replacing conflict of interest with confluence of interest to reflect the wider sources of bias and self-concern. (23). Misinterpretation of the literature by converting all active control trials utilizing local anesthetic as one of the treatment modalities to placebo control, with improper utilization of outcomes assessment, continues to raise guestions in reference to intellectual bias and confluence of interest (4-21). Local anesthetics have overwhelming evidence with results in the range of 80% improvement in physical and functional status over 2-year follow-up as placebo effects, such that their use as a placebo is clearly inappropriate. The central theme of this manuscript is that setting public policy based on conclusions that are intellectually biased and derived from a confluence of interest, hinders not only the understanding of the research, but also diminishes the value of the research. In addition, it also leads to information bias, confirmation bias, outcomes bias, publication bias, and P-value bias (23,24). Ultimately, patients are prevented access to clinical and costeffective therapies.

1.0 HISTORICAL CONTEXT

The history of placebo effects dates to 1811 when it was described by Robert Hooper in Quincy's Lexicon-Medicum as "an epithet given to any medicine adapted more to please than benefit the patient" (26). The word placebo, Latin for "I shall please" dates to a translation of the Bible by St. Jerome from Hebrew to Latin (27), and was first used in a medicinal context in the eighteenth century to describe an ineffective treatment (27). In 1955, Beecher proposed that placebo could have clinically important effects (28); however, this view was challenged in 2001 by Hrobjartsson et al (29), who concluded that there was no evidence of clinically important effects, except in the treatment of pain and continuous subjective outcomes. Subsequently, a Cochrane review also reached similar conclusions in 2010 (30), despite criticism from others (31). Even though substantial controversy regarding placebo continues, ongoing research continues on the subject (32). The use of placebo is considered an important methodological tool in medical research (33). One of the early concepts introduced about placebo is that patients who know they are receiving a placebo continue to report subjective improvement in their condition, specifically when they are told that the placebo can make them feel better (34). However, some studies may not have utilized true placebos, which is an inert substance into an inert structure rather than an active ingredient (34). Similarly, it has been demonstrated that if patients are informed about treatments, then these treatments are more effective, regardless of whether a placebo is involved or not (35,36).

This aspect of the placebo is the central hypothesis of this manuscript in the framework of misconstrued clinical research.

In contrast to placebo, the nocebo response has received less discussion and has been omitted from clinical assessments as an uncomfortable truth. Historically the term nocebo (Latin - I shall harm) was coined by Walter Kennedy in 1961 to denote the counterpart of the use of placebo (37). In short, a nocebo response is described as worsening of the symptoms or reduction of the beneficial effect by the administration of an inactive or active treatment. Kennedy also strongly emphasized that the specific usage of the term nocebo did not refer to "the iatrogenic action of drugs." (37). A key point was that nocebo responses should not be confused with true pharmaceutical side effects. Since then, the placebo-nocebo phenomenon has been the subject of an increasing and heated debate, and extensive research arriving at discordant opinions (38-40).

2.0 MECHANISM AND CLINICAL CONTEXT: PSYCHOLOGICAL VERSUS PHYSIOLOGICAL

Placebo has been defined as a "psychobiology phenomenon occurring in the patient's brain after the administration of an inert substance, or of a sham physical treatment such as sham surgery, along with verbal suggestions (or any other cue) of clinical benefit" (41,42). Others (43) have defined placebo response as "the reduction in symptoms as a result of factors related to patients' perception of the therapeutic intervention." Apart from describing nocebo effects and regardless of the nuances in definition of placebo, the common salient points are that there is no specific pharmaco-active ingredient in the medication or target physiologic mechanism when using a non-pharmacological intervention that accounts for the treatment response, and the improved outcome is principally related to a biopsychosocial response (44). Thus, in clinical trials without inclusion of a placebo group, but with the inclusion of a no treatment group, the so-called placebo effect is not measured. There are numerous challenges in research and in clinical practice in understanding the placebonocebo response and its implications on public policy and patient care (38-40,45-48).

The controversies start with the definition itself (40,46) along with multiple issues related to the physiologic mechanisms of placebo and nocebo (27,38-40,45-49). Kaptchuk and Miller (46) suggested that placebo effects rely on complex neurobiologic mechanisms involving neurotransmitters (e.g., endorphins, cannabinoids, dopamine) and activation of specific quantifiable and relevant areas of the brain (e.g., prefrontal cortex, anterior insula, rostral anterior cingulate cortex, and amygdala in placebo analgesia) (47,49). Further, some have identified genetic signatures of patients who are likely to respond to placebos (48). In addition, Rütgen et al (49) have shown the role of empathy may be associated with neural responses and neurotransmitter activity engaged during first-hand pain, and thus might indeed be grounded in our own pain experiences. Further, image-based and coordinate-based meta-analysis of functional magnetic resonance imaging (fMRI) studies have shown that sharing the pain of others consistently activates the bilateral anterior insular and anterior midcingular cortex (50).

Researchers have demonstrated that there is compelling evidence that placebo effects are genuine biopsychosocial phenomena that represent more than simply the spontaneous remission, normal symptom fluctuations, and regression to the mean (47) which many

researchers liberally apply to discredit almost all clinical interventions. However, Kaptuck and Miller (46) also state that placebo may provide relief, but rarely cure. They indicate that the therapeutic benefits associated with placebo effects do not alter the pathophysiology of diseases beyond their symptomatic manifestations, and placebo responses primarily address subjective and self-appraised symptomatology (46). They provide examples that there is no evidence that placebo can shrink tumors, even though experiments demonstrate that common symptoms of cancer and side effects of cancer treatment are responsive to placebo treatments. In addition, they also provide examples that an experiment in patients with bronchial asthma revealed that placebos do not effect forced expiratory volume in one second (FEV1), but can nonetheless dramatically relieve perceived symptoms (32,46). They also project these conclusions to many conditions, such as musculoskeletal, gastrointestinal, and urogenital disorders.

In contrast to the above assumptions, placebos have been shown to provide powerful and innate healing mechanisms (51-53). Multiple studies have demonstrated that placebo medication can improve objective measures such as: pulmonary function (54,55), white blood cell count (56), C-reactive protein (57), hepatic enzymes (58), dopamine (59), postprandial glucose (60), brain glucose metabolism (61), carbon dioxide partial pressure (pCO2) levels (62), beta adrenergic activity of the heart (63), opioids (64), and cortisol levels (65).

3.0 PLACEBOS IN A THERAPEUTIC ROLE

Intentional use of placebo has been recently documented in survey studies spanning across the globe, including the US (51,66-69), Canada (70,71), United Kingdom (72), Germany (73,74), and other countries. A systematic review performed with data from 12 countries reported that between 17% and 80% of clinicians interviewed have administered placebo treatments such as sugar pills or saline injection during their careers irrespective of health care systems and their complexities in these countries, specifically in the US (75-89).

Thus, placebos have become a form of evidencebased medicine, with appropriate assessment of inert substances into inert structures (1). Results of studies of placebos showed improvement in 56% of patients experiencing cancer related fatigue (90), 70% of women experienced menopausal hot flashes (91), and 75% to 80% of the patients with depression (92). More importantly, oral placebos have been associated with decreased mortality, as demonstrated in a heart and estrogen-progestin replacement study with significantly lower mortality in patients who were adherent to placebo treatment compared with less adherent participants (93). Additionally, placebo vaginal cream was effective in eradicating human papilloma virus in 73% of the patients (94), whereas sham surgery was as effective as arthroscopy, lavage, or debridement for osteoarthritis of the knee (75) and ligation of the internal mammary artery (95) for angina. Evidence also has demonstrated increased effectiveness when the treatment is a procedure rather than a pill or a cream (30,96). Measured objective improvement was described in multiple studies (54-65).

4.0 COMPLEX ROLE OF PLACEBOS IN RESEARCH: OPEN VS. HIDDEN PLACEBO

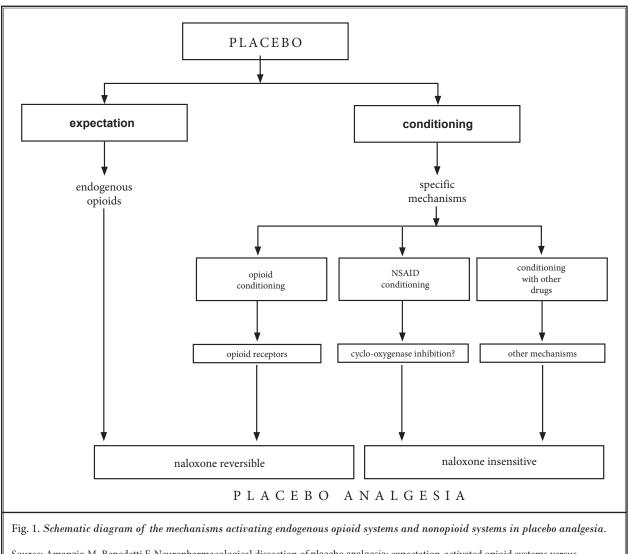
Clinicians and researchers are focusing on open use of placebos for effective application in clinical medicine (2,8,44,51-53). Colloca et al (51) provided an analysis on using dose-extending placebos for pain relief. They described this provocative line of research as the use of placebos to enhance therapeutic outcomes through learning paradigms that produce behavioral and biological responses mirroring those induced by active drugs (97-99). Of interest are the findings indicating that placebos given after repeated administration of active treatment (i.e., morphine) acquire a drug-like effect (e.g., drug reduction) in both animals and humans (51). Further, it also has been demonstrated that the effect of this modality is greater than that obtainable through the use of placebo alone (100-104). Based on the results of several studies investigating non-deceptive placebos (105-112), Petkovic et al (52) designed a protocol for systematic review and meta-analysis of the effects of placebos without deception compared with no treatment. They conceptualized (53) that use of placebos in clinical practices may be a cost-effective option for enhancing the care of ailments such as mild pain and depression, since the use of placebos in clinical practice is widespread (51,66-74). Since placebos are suggested to work both by inducing positive expectations and through classical conditioning, it may be anticipated that open-label placebos, which cause the patient to expect an inert intervention, will not induce the same level of conscious expectations in a patient as a deceptive placebo. However, open-label placebos, when combined with an expectation of therapeutic benefit, may therefore improve health care outcomes via a range of downstream mechanisms, without the

ethical worries inherent in deceptive placebos (113). The results of systematic review and meta-analysis of the effects of placebos without deception compared with no treatment (52,53) studying back pain, irritable bowel syndrome, depression, allergic rhinitis, and attention deficit hyperactivity disorder, showed a positive effect for non-deceptive placebos. They concluded that open-label placebos appear to have positive clinical effects compared to no treatment; however, larger definitive trials are warranted to explore the potential patient benefit of open-label placebos, to investigate the relative contributions of positive suggestions and ethical implications.

The prior research has demonstrated that hidden injections were significantly less effective and less variable compared with open injections in full view of the patient, suggesting that part of the response variability was due to nonspecific factors (placebo) (100,110,114-116). Levine and Gordon (117) showed that the method of drug administration can influence the analgesic response, since the placebo effect can be either eliminated by hidden injection (pre-programmed machine infusion) or enhanced by an open injection in full view of the patient. In the study of response variability to analgesics and the role for non-specific activation of endogenous opioids, Amanzio et al (114) demonstrated that when the placebo effect was not present, the effectiveness of the drug was reduced as well as the response variability to it. In addition, they also showed that when the opioid-mediated placebo component was blocked with naloxone, the same effects were observed. This reinforced the findings of Levine and Gordon (117) showing that the method of drug administration played a very important role in analgesic response, with a placebo as powerful as a hidden injection of 8 mg of morphine. Amanzio et al (114) showed that the dose necessary to reduce the pain by 50% had to be increased to compensate for the absence of the placebo. Therefore, they postulated that the difference between open and hidden pain reduction by 50% may be taken as a measure of the placebo effect. They also showed that in the clinical conditions studied, the placebo was as powerful as about 0.1 mg of buprenorphine or 31 mg of tramadol or 12 mg of ketorolac. Most importantly, the response variability to these drugs decreased dramatically in the hidden injection condition, thus reaffirming that factors other than pharmacokinetics and pharmacodynamics were involved. Amanzio and Benedetti (100) also showed in later investigations that if conditioning is performed

with opioids, placebo analgesia is mediated via opioid receptors, whereas, if conditioning is performed with non-opioid drugs, other non-opioid mechanisms are involved. Conditioning involving specific mechanisms of opioid conditioning may be reversed by naloxone, whereas, nonsteroidal anti-inflammatory drugs (NSAID) conditioning and conditioning with other drugs secondary to either cyclo-oxygenase inhibition or other mechanisms was naloxone insensitive (Fig. 1). In fact, Petrovic et al (115) concluded that placebo analgesia is qualitatively different from an opioid drug response during pain. In addition, they suggested that drugs directly interfere with the expectation pathway (118), indicating that a placebo response may not be interpreted as a passive control to a specific drug effect, but a highly active state in itself.

Multiple studies (44,119,120) have described the role of open label placebo treatment in chronic low back pain. Savvas et al (44) anticipated that additional benefits may be noted in the elderly with placebo treatments with reduction in existing or planned medication regimens and related comorbidities including adverse drug reactions and altered pharmacological response to drugs. Carvalho et al (119), in an RCT, investigated



Source: Amanzio M, Benedetti F. Neuropharmacological dissection of placebo analgesia: expectation-activated opioid systems versus conditioning-activated specific subsystems. J Neurosci 1999; 19:484-494 (100).

whether placebo effects in chronic low back pain could be harnessed ethically by adding open label placebo treatment to treatment as usual for 3 weeks. In the trial, 83 adults reporting persistent low back pain for more than 3 months were assessed for pain severity and back-related dysfunction. All the patients continued their usual treatment and, with concealed allocation, 50% of the patients were given 2 placebo tablets, twice a day. They were provided with information that it was an inactive placebo that could still have a powerful effect, and the body can automatically respond to placebo, a positive attitude is helpful, but not necessary, and the placebo must be taken faithfully. Taking the open placebo significantly decreased reported pain (1.5 versus 0.2) and disability (2.9 versus 0.0) compared with usual therapy only. Of interest, of the 33 open label placebo participants responding to the question on the contents of the pills, 30 reported that "it was not an active substance, example sugar, flour, nothing in it, or what you said it would be." Only 3 participants reported that the pills were "painkillers." Further 21 of the 30 participants were initially skeptical and only 9 patients believed that it would work. Surprisingly with a crossover of patients receiving treatment as usual, participation in open label placebo showed significant pain reduction and improvement in back pain related disability. Multiple limitations of this study included a small number of patients and short-term follow-up. Even then, this provides a basis for activity of so-called placebos, even though they were not blinded, without deception.

5.0 PLACEBOS IN INTERVENTIONAL PAIN MANAGEMENT: DEBUNKING THE MYTHS

Widespread misconceptions about placebo in interventional pain management and other interventions continue to escalate, leading to inappropriate conclusions and denial of coverage for multiple modalities, which have been shown to be effective in the literature though with discordant conclusions (4-21,121-143).

Even though the placebo and nocebo phenomena have been acknowledged for decades with extensive research, numerous controversies continue to exist in reference to the definition itself. There is the very fundamental question of whether it is more appropriate to talk about the "effect of" or "response to" the placebo. Numerous misinterpretations of placebo effect and nocebo response in research have led to a fantasy world of sham truth. The placebo-nocebo challenge includes a number of conceptual, explanatory, and moral questions and dilemmas as described specifically in interpretation of research (40). Jakovljevic (40) has described the state of placebo-nocebo research, mainly used as a comparison factor, rather than being studied in reference to placebo. There is a cacophony of conceptual questions regarding various definitions and meanings of terms such as placebo treatment, inert and active placebo, true and perceived placebo, pure and impure placebo, context effect and meaning responses. However, questions concerning the functions of neutral control treatment in research are very important from both ethical and methodological perspectives. Explanatory or epistemological questions are relevant to the mechanism underlying placebo-nocebo phenomenon related to treatment context, doctor-patient relationship, suggestion and auto-suggestion, deception, and self-fulfilling prophecies (40). The biggest threat for clinical research is the declaration of all and every research is a placebo effect, even ignoring intellectual bias and confluence of interest (40,144,145).

In clinical research, it is crucial that methodologists have an understanding of the literature, the procedural concepts, and ethical and moral aspects. Often research, just based on P values, is interpreted by non-clinicians without experience in clinical aspects of the research being reviewed, or even worse without experience in clinical research itself, nominally supported by senior authors without appropriate review of the available literature, leading to inappropriate conclusions (5-21,121-126,146-149). Understanding the study design is of paramount importance as shown in Table 1. Lack of understanding creates unsolved problems and consequences in interventional pain management.

One of the major issues related to interpretation of clinical research is the misunderstood concept of extension beyond the administration of inert substances of placebo (150,151). By definition, in a research setting, active placebos are pharmacologically active controls that are not considered to be effective for the index symptoms being treated (145). Thus, an active agent is given to a patient even though the pharmacologic action of the active agent is not known to be beneficial for treating the patient's diagnosed condition, typically to meet a patient's expectation that he or she will receive a treatment (145). However, this concept has been taken too far in interventional pain management by converting all local anesthetic injections and their known effects to placebo just based on misunderstanding and the pharmacological action of a local anesthetic in providing anesthesia in patients without chronic pain

			r	Fype of Contr	ol		
Trial Objective	Objective Placebo Control		Dose Response (D/R)	Placebo + Active	Placebo + D/R	Active + D/R	Placebo + Active + D/R
Measure Absolute effect size	Y	N	N	Y	Y	N	Y
Show existence of effect	Y	Y	Y	Y	Y	Y	Y
Show dose-response relationship	N	N	Y	N	Y	Y	Y
Compare therapies	N	Y	N	Y	Ν	Р	Y

Table 1. Usefulness of specific control types in various situations.

Y=Yes, N=No, P=Possible, depending on whether there is historical evidence of sensitivity to drug effects.

Source: International Conference on Harmonisation of Technical Requirements for Registration of Pharmaceuticals for Human Use. ICH Harmonised Tripartite Guideline. Choice of Control Group and Related Issues in Clinical Trials E10. July 20, 2000 (150).

(4-21,121-143). Authors have also misinterpreted the duration of action of steroids, expecting that it should last beyond its pharmacological action, similar to surgical interventions, but action of steroids may be of as little as one week or as long as 6 weeks (4-8,121).

The second issue is related to the assessment in placebo-controlled RCTs. Mean change in the primary outcome from baseline to treatment endpoint is commonly described as the placebo response (145). A highly significant and pervasive aspect in evidence assessment is the application of the primary outcome as the difference between 2 arms - namely the placebo (even if it is an active control trial with an active drug converted to placebo) and active arm of the RCT. For researchers investigating the placebo phenomenon itself or the effectiveness of a technique or a drug, experiments are tightly controlled to measure the response between the groups with P value without consideration of baseline to treatment values and failure to take into consideration the difference between active placebo or an active agent.

5.1 Present State of Evidence Assessment in Interventional Pain Management

In a systematic review with meta-analysis of randomized, sham control trials, Jonas et al (152) assessed 39 studies with 2,902 patients meeting inclusion criteria and providing sufficient data. They evaluated the extent of effectiveness of surgery and invasive procedures beyond a placebo response and concluded that the nonspecific effects of surgery and other invasive procedures were generally large, particularly in the field of pain-related conditions. Overall, there were 15 studies with inclusion of 1,584 patients included in the metaanalysis that investigated pain-related conditions, with the overall standardized mean non-significant difference at 0.13. They included 7 studies assessing the back pain related to radiofrequency neurotomy and vertebroplasty (153-159). However, they have not included multiple other techniques including epidural injections. They also have not considered the controversies in reference to interventional techniques (4-8).

The initial travesty of misinterpretation of interventional pain management trials originated with Chou and Huffman (121). These guidelines were basically prepared by Huffman, a non-physician, with assistance and supervision from Chou. Since then, multiple budding evidence-based medicine specialists (122,126,147-149) have expanded the philosophy, accepted by many others with political aspirations and confluence of interest, of converting active control trials into placebo control trials. Fundamentally, they have developed an alternate universe of misinterpretation without understanding the effect of placebo and nocebo, active placebo, inappropriateness of conversion of active trials to placebo trials, and the specific effects of healing rituals, doctor/ patient relationship, and meaning response instead of response to placebo. Manchikanti et al (1,5-8,160) have repeatedly described the role of placebo and nocebo in interventional pain management, have demonstrated that sodium chloride solution, midazolam, and fentanyl produced placebo as well as nocebo effects in 13% to 18%, 15% to 20%, 18% to 30%; and 5% to 8%, 8% to 8%, 3% to 8% of patients, respectively, showing placebo and nocebo effects as shown in Figs. 2 and 3.

As shown in multiple publications, similar findings were also observed in general in reference to conflicts of interest and expertise of independent commenta-

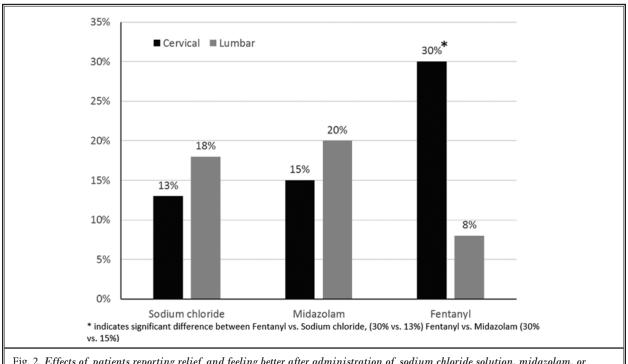


Fig. 2. Effects of patients reporting relief and feeling better after administration of sodium chloride solution, midazolam, or fentanyl in the study groups in cervical and lumbar regions.

Source: Manchikanti L, Pampati V, Damron KS. The role of placebo and nocebo effects of perioperative administration of sedatives and opioids in interventional pain management. *Pain Physician* 2005; 8:349-355 (160).

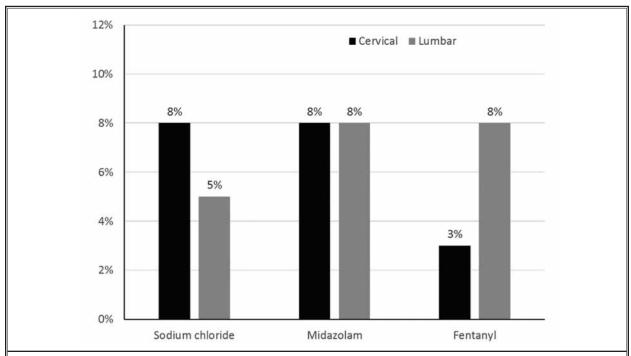


Fig. 3. Nocebo response of patients reporting relief and feeling better after administration of sodium chloride solution, midazolam, or fentanyl in the study groups in cervical and lumbar regions.

Source: Manchikanti L, Pampati V, Damron KS. The role of placebo and nocebo effects of perioperative administration of sedatives and opioids in interventional pain management. *Pain Physician* 2005; 8:349-355 (160).

tors in news stories about medical research, which also includes interventional pain management procedures (161). Wang et al (161) analyzed 104 independent comments and news stories on original clinical research published in high impact medical journals and 21 related journal editorials. The results showed the 5 of the 6 news stories failed to include independent comments. Overall 44% and 47% of the independent commentators were considered to lack clinical and academic expertise, whereas 14% and 52% of the editorialists lacked academic and clinical expertise. Overall, 25% of the independent commentators had neither academic nor clinical expertise, with academic or financial conflict of interest in 54% and 32%. When commentators' conflicts of interest were congruent with the findings of the source research, 97% and 93% of comments associated with academic and financial conflicts of interest, respectively, were favorably disposed toward the research (161).

A wide discrepancy in the results with discordance has been demonstrated in multiple assessments, more recently in the assessment of evidence published by Chou et al with public funding from the Agency for Healthcare Research and Quality (AHRQ) and subsequently in the Annals of Internal Medicine (4,125). The commercial interests of many of the authors sponsored by AHRQ and benefitting from industry are enormous (5-7,125). Manchikanti et al (5), in a comparative systematic review and meta-analysis of epidural injections for lumbar radiculopathy and spinal stenosis, demonstrated these differences and biases. They utilized extensive quality assessment criteria and did not convert active control trials into placebo control trials (162,163). They also utilized modified grading of qualitative evidence (164). They considered 39 RCTs (165-203) to meet inclusion criteria from 80 manuscripts considered for inclusion. Manchikanti et al (5) considered analysis based on each modality of treatment (caudal, interlaminar, and transforaminal) and the solution injected (lidocaine, bupivacaine, and steroid). Further, short-term improvement was defined as any improvement of 3 months, and long-term improvement was described as greater than 6 months. The effectiveness of repeat injections was considered rather than focusing on a single injection. Instead of utilizing 20% as acceptable improvement, Manchikanti et al (5) utilized 50% improvement in pain and functional status as appropriate. Table 2 shows vast differences between the methodological quality assessment of the 2 systematic reviews. Chou et al (4,125) rated many of the high quality trials as poor quality

trials indicating their bias in interpretation. Appendix Tables 1 through 4 show the results of meta-analysis with pain relief and functional status at 3 months and 6 months. This not only highlighted the wrong assumptions about active control trials and active placebos, but also highlighted Chou et al's and a multitude of other authors' philosophy that the therapeutic effects in epidural steroids are primarily related to the corticosteroid and inflammation (4,125). Essentially, there is overwhelming literature showing the experimental evidence and clinical effectiveness of local anesthetics alone, which is similar or occasionally superior to steroids (5,8-21,132-135,141,167,179,181,186,189,193,204-217). In the analysis by Manchikanti et al (5), there were 7 trials assessing lidocaine as a sole agent or lidocaine with steroids (167,168,172,179,181,189,193) and only 3 trials assessing bupivacaine alone in comparison to bupivacaine with steroid (198-200). Manchikanti et al (5) discussed extensively the role of placebo effect and managing bias and conflict of interest. In addition, there is an abundance of literature illustrating even the inert substances producing therapeutic effects when injected into an active structure (165,195,218-225) underscoring the effect of inert substances (true placebos) into pain generating structures.

In addition, there is an abundance of literature in reference to the misinterpretation of trials in managing facet joint pain, sacroiliac joint pain, and vertebral augmentation procedures (4,8,11,13,14,18,19,20,121,128-130,204-206,226-235). Despite this negative literature, overall, interventional techniques have been used frequently in managing chronic pain (236-240). Further, as shown earlier, placebos have been utilized as therapeutic agents (51,66-89,241).

6.0 Unsolved Problems and Controversies of Placebos in Research

Chavarria et al (242), in assessing the role of placebo and nocebo phenomenon in clinical management and their impact on treatment outcomes, found that placebo/nocebo effects are difficult to disentangle from the natural course of illness or the actual effects of a new drug in a clinical trial. They proposed that physicians should recognize these phenomena and master tactics on how to manage these effects to enhance the quality of clinical practice. Corsi and Colloca (243) also described the advantage of measuring expectations and psychological factors in assessing placebo and nocebo effects. They showed that simple linear regression analysis showed that placebo responses were

		Present A	Analysis	Concordance and	Discordance of Results
Trial	Cochrane Criteria	IPM-QRB Criteria	Quality Grading (high, moderate, low) Cochrane/IPM-QRB	Based on Cochrane Review Criteria by Chou et al	Present Analysis Compared with Chou et al's Analysis
Carette et al (165)	11/12	27/48	High/Moderate	Fair	3
Iversen et al (166)	7/12	28/48	Moderate	Good	2
Manchikanti et al (167)	10/12	44/48	High	Fair	3
Sayegh et al (168)	10/12	28/48	High/Moderate	Fair	3
Ackerman & Ahmad (169)	7/12	25/48	Moderate	Fair	1
Dashfield et al (170)	9/12	33/48	High	NA	NA
Murakibhavi & Khemka (171)	7/12	27/48	Moderate	NA	NA
Manchikanti et al (172)	11/12	44/48	High	Fair	3
Park et al (173)	10/12	33/48	High	Fair	3
Huda et al (174)	8/12	23/48	High/Moderate	Fair	3
Béliveau (175)	6/12	15/48	Moderate/Low	Poor	3
Datta & Upadhyay (176)	7/12	20/48	Moderate	Poor	3
Dilke et al (177)	8/12	28/48	High/Moderate	Fair	3
Arden et al (178)	9/12	31/48	High/Moderate	Fair	3
Manchikanti et al (179)	10/12	44/48	High	Poor	4
Lee et al (180)	6/12	28/48	Moderate	NA	NA
Ghai et al (181)	9/12	39/48	High	NA	NA
Rados et al (182)	8/12	30/48	High/Moderate	Fair	3
Park et al (183)	10/12	34/48	High	NA	NA
Amr (184)	11/12	38/48	High	NA	NA
Pirbudak et al (185)	12/12	35/48	High	NA	NA
Ghai et al (186)	9/12	42/48	High	Good	1
Wilson-MacDonald et al (187)	10/12	31/48	High/Moderate	Fair	3
Candido et al (188)	9/12	37/48	High	Fair	3
Manchikanti et al (189)	10/12	43/48	High	NA	NA
Fukusaki et al (190)	5/12	18/48	Moderate	Poor	3
Friedly et al (191)	9/12	30/48	High/Moderate	Good	1
Vad et al (192)	4/12	16/48	Moderate	NA	NA
Manchikanti et al (193)	10/12	44/48	High	Poor	4
Koh et al (194)	9/12	32/48	High	NA	NA
Ghahreman et al (195)	11/12	37/48	High	Good	1
Jeong et al (196)	9/12	31/48	High/Moderate	Fair	3
Karppinen et al (197)	12/12	34/48	High	Good	1
Riew et al (198)	8/12	32/48	High	Fair	3
Tafazal et al (199)	10/12	32/48	High	Fair	3
Ng et al (200)	11/12	37/48	High	Fair	3
Cohen et al (201)	5/12	26/48	Moderate	NA	NA
Becker et al (202)	6/12	26/48	Moderate	Fair	3
Kennedy et al (203)	9/12	30/48	High	Fair	3

Table 2. Methodological quality assessment of epidural injections with caudal, interlaminar, and transforaminal approaches in managing pain of disc herniation/radiculitis and spinal stenosis.

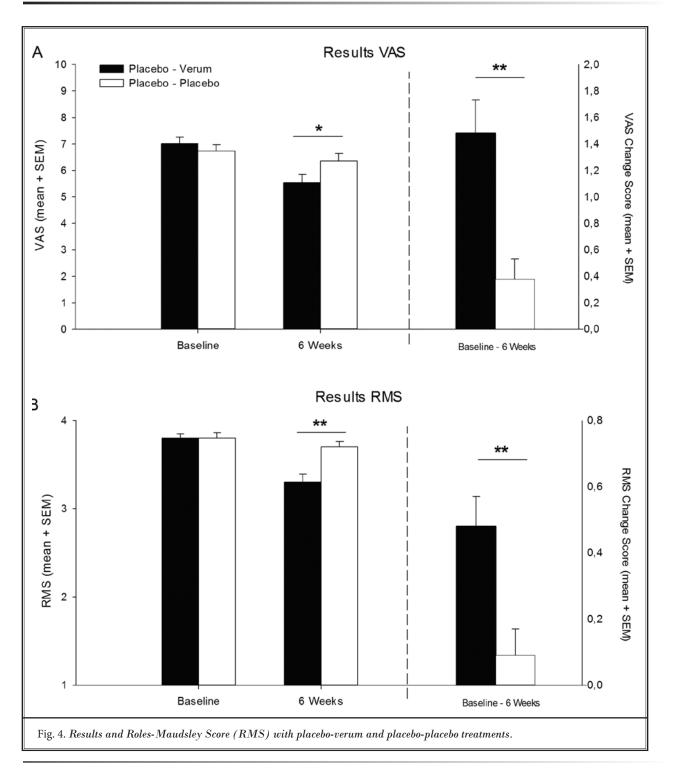
1 = Correlation of present criteria with Chou et al's analysis; 2 = Discordance with Chou et al's criteria being higher; 3 = Discordance with Chou et al's criteria being poor from high.

negatively correlated with anxiety severity and different aspects of fear of pain; whereas, nocebo responses were positively correlated with anxiety, sensitivity, and physiological suggestibility with a trend towards catastrophizing. However, step-wise regression analysis indicated that an aggregate score of motivation (value/utility and pressure/tense subscales) and suggestibility (physiological reactivity and persuadability subscales), accounted for the 51% of the variance in the placebo responsiveness. In addition, anxiety severity Neuroticism-Extraversion-Openness to experience (NEO) openness-extraversion and depression accounted for the 49.1% of the variance of the nocebo response. Surprisingly, psychological factors and personality factors did not influence expectations.

Koog (244) described the effect of placebo acupuncture over no-treatment with a model incorporating the placebo and nocebo effects. Koog (244) based this model on the concept that conventionally in controlled trials of drugs or modalities the placebo and nocebo effects have been determined separately and understood to be the difference between the placebo and no-treatment groups. Based on this consensus, a series of studies have investigated placebo and nocebo effects in acupuncture (245-250).

Interestingly enough, Kaptchuk et al (251) showed that the placebo acupuncture had larger effects on pain outcomes compared with the placebo pill and almost equal effects of adverse events for the placebo acupuncture and placebo pill. Accordingly, placebo and nocebo effects may not be separable in acupuncture as described (252) or even any of the other interventions. Consequently, Koog (244) postulated that the effect of placebo acupuncture over no-treatment may not be the pure placebo or nocebo effects. Thus, Koog (244) postulated that it is necessary to consider the effect of placebo acupuncture over no-treatment in relation to these 2 effects. In addition, they Koog (244) also discussed Moerman's hypothesis (253) indicating that the placebo effect is a flawed notion, because participants in a trial do not actually respond to the placebo's mean. Some argue that, even though, "meaning response" is different from the current model, their concepts correspond with each other (244). In addition, Kaptchuk et al (34,46,245,254), widely published in placebo literature, also perceived the placebo effect to be, "the specific effect of healing ritual," similar to doctor-patient relationship and physical examination. Consequently, the healing ritual and meaning response may be more appropriate concepts to assess the efficacy of an intervention. Koog (244) provided a simple mathematical model incorporating both the placebo and nocebo effects to see how the efficacy of acupuncture is affected. The results were based on the difference in the proportions of participants who respond to the placebo and nocebo effects. Consequently, this model and the debate continue and further research is warranted to understand these effects more completely (244).

In the lines of thinking of open label placebo and emerging literature, Gerdesmeyer et al (255) performed a unique trial with a novel design of a randomized, placebo trial to determine the placebo effect size. They evaluated patients with plantar fasciitis and provided nonsurgical treatment with extracorporeal shock wave therapy (ESWT) with a 6-week follow-up. ESWT has been reported as the most promising nonsurgical treatment, with the highest quality evidence supporting its use, in managing plantar fasciitis (256-260). Describing the design as inverse placebo RCT, they included 2 groups of patients randomized to receive either a blinded placebo shock wave treatment or an unblinded placebo shock wave treatment. The primary outcome measure was the differences in percent change of visual analog scale scores 6 weeks after the intervention. The study included a total of 106 patients. All patients received the same sham ESWT with a different explanation, one with blind placebo and other one with unblinded or open placebo. In this assessment after 6 weeks, patients receiving the blinded placebo treatment reported less heel pain, with significantly higher changes in pain ratings in the blinded placebo group than in the unblinded placebo group. They concluded that the results indicate the true placebo effect sizes, which can be analyzed through a proper inverse placebo control RCT design. They also concluded that instead of treating a large number of patients with placebos in an RCT, which increases the risk for patients not receiving the treatment, the inverse placebo RCT technique seems to be much more appropriate to analyze effect sizes or any effective treatment in accordance to the good clinical practice guidelines and Declarations of Helsinki. Thus, Gerdesmeyer et al (255) proposed that placebo studies can improve their conclusions by making the placebo and its control condition as similar as possible by solely varying the information about treatment. Further, they also hypothesized that in a similar fashion, active treatment studies can also benefit from this actual placebo effect. Figure 4 and Table 3 show the results of the inverse placebo trial by Gerdesmeyer et al (255). These results are similar to open treatment with



opioids compared to blinded treatment where patients are not aware that they are receiving any type of treatment. Thus, true placebo effect is significantly less than placebo effect secondary to expectation and multiple modulatory effects at 6-week follow-up.

7.0 CONCLUSION

The emerging literature on placebos, confluence of interest, and intellectual bias provides overwhelming evidence of irregularities in interpretation of review of

Subjective pain rating	Placebo-Verum	Placebo-Placebo	Placebo-Verum vs. Placebo-Placebo	Effect size	Confidence interval of effect size
	M (SEM)	M (SEM)	р	MW	95 % CI
VAS					
Baseline	7.0 (.24)	6.7 (.24)	.476	.460	.352 to .569
After 6 weeks	5.5 (.31)	6.3 (.28)	.031	.621	.513 to .729
Change score	1.5 (.25)	0.4 (.15)	.002	.668	.566 to .770
RMS	•				
Baseline	3.8 (.05)	3.8 (.06)	.810	.491	.414 to .567
After six weeks	3.3 (.09)	3.7 (.06)	.004	.644	.549 to .738
Change score	0.5 (.09)	0.1 (.08)	.002	.645	.559 to .731

Note: ESWT, Extracorporeal shock wave therapy; M, mean; SEM, standard error of means; VAS, Visual analogue scale; RMS, Roles & Maudsley Score; *P* -values refer to results of two-tailed Mann-Whitney-U test; effect sizes in terms of Mann-Whitney estimator (MW) with 95 % CI.

scientific literature based on the placebo effects. The majority of the literature in interventional pain management has omitted the nocebo phenomenon. While it is considered that there are numerous unsolved problems related to placebo and nocebo phenomena, they continue to be problematic for scientific analysis and conclusions for clinical practice based on confluence of interest and lack of understanding related to lack of clinical experience and, at times, to lack of experience of the researchers. It is crucial that the importance of active placebos is recognized and active drugs, which are used in treatments, not be considered as placebos.

The emerging literature, specifically the results of the trial provided by Gerdesmeyer et al (255), provides the basis for future research with a design to assess true placebo effect sizes through a proper inverse placebo control RCT design. Thus, instead of treating large numbers of patients with placebos in an RCT, which increases the risk of patients not receiving the treatment, the inverse placebo RCT technique seems to be much more appropriate to analyze effect sizes of any active treatment in accordance to good clinical practice guidelines.

More importantly, this review hopes to resolve questions about the placebo and nocebo phenomena in interventional techniques and their interpretation. Essentially, this review should provide a basis for the provision of care even through placebo treatments rather than without any treatment, if there is significant improvement results from placebo treatments. This review also provides future policy implications to discard biased literature based on misunderstandings that calls for the elimination of all types of interventions.

ACKNOWLEDGMENTS

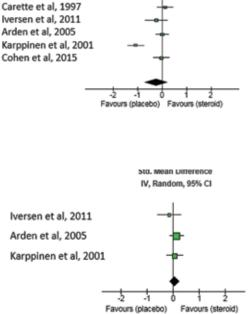
The authors wish to thank Laurie Swick, BS, for manuscript review, and Tonie M. Hatton and Diane E. Neihoff, transcriptionists, for their assistance in preparation of this manuscript. We would like to thank the editorial board of Pain Physician for review and criticism in improving the manuscript.

Author Affiliations

Dr. Manchikanti is Medical Director of the Pain Management Center of Paducah, Paducah, KY; and Clinical Professor, Anesthesiology and Perioperative Medicine, University of Louisville, Louisville, KY. Dr. Boswell is Professor and Chair, Department of Anesthesiology and Perioperative Medicine, University of Louisville, Louisville, KY. Dr. Kaye is Professor, Program Director, and Chair, Department of Anesthesia and Professor, Department of Pharmacology, LSU Health Science Center, New Orleans, LA. Dr. Helm is Medical Director, The Helm Center for Pain Management, Laguna Woods, CA. Dr. Hirsch is Vice Chief of Interventional Care, Chief of NeuroInterventional Spine, Service Line Chief of Interventional Radiology, Director Interventional and Endovascular Neuroradiology, Massachusetts General Hospital; Harvard Medical School, Boston, MA.

Study	Steroid	with Se	odium		Placeb	0		Std. Mean
	Chloride Solution or						Weight	Difference
	Bu	pivacair	ne					
	Mean	SD	Total	Mean	SD	Total		IV, Fixed, 95% CI
Carette et al, 1997 (165)	2.6	3.6	77	2.3	3.4	79	20.40%	0.11(-0.20,0.43)
Saline with steroid								
Iversen et al, 2011 (166)	6.6	5	37	7.8	5	39	18.30%	-0.24 (-0.69, 0.21)
Saline with steroid								
Arden et al, 2005 (178)	4.7	5	120	4.7	5	108	21.10%	0.00 (-0.26, 0.26)
Steroid with bupivacaine								
Karppinen et al, 2001 (197)	2.6	1	79	3.7	1	79	20.10%	-1.09 (-1.43, -0.76)
Steroid with bupivacaine								
Cohen et al, 2015 (201)	1	2.5	72	1.1	2.7	73	20.20%	-0.04 (-0.36, 0.29)
Steroid with bupivacaine								
Total (95% CI) 385						378	100.00%	-0.25 (-0.68,0.18)
Heterogeneity: Chi ^a = 34.45, d	f=4(P<0	0.00001	l); l ^a = 81	8%				
Test for overall effect: Z = 1.1	8 (P = 0.26)						

Appendix 1. Results of pain relief of placebo-controlled trials of epidural steroids with saline or bupivacaine.



Std. Mean Difference IV, Random, 95% CI

A. Short term follow-up minimum 3 months of pain relief.

Study	Sodiu Sol	roid v m Ch ution sivaca	loride	F	lacet	00	Weight	Std. Mean Difference	
	Mean	ean SD Total M			SD	Total	1	IV, Fixed, 95% CI	
Iversen et al, 2011 (166)	0	0 12 37		2	14	39	16.40%	-0.15 (-0.6	0, 0.30)
Arden et al, 2005 (178)	4.9	5	120	4.3	5	108	49.30%	0.12 (-0.14	, 0.38)
Karppinen et al, 2001 (197)	2.3	5	78	2	5	80	34.30%	0.06 (-0.25	, 0.37)
Total (95% CI) 235						227	100.00%	0.05 (-0.13	, 0.24)
Heterogeneity: Chi ² = 0.75, df = 2 (P = 0.69); I ² = 0%									
Test for overall effect: Z = 0.58 (P	= 0.56)								

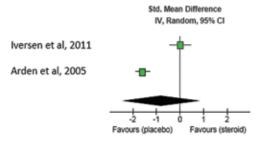
B. Long-term follow-up of 6 months of pain relief.

Appendix 2. Results of	' functional status in	nnrovement of plac	who control trials of a	enidural steroids with s	aline or hunivacaine
ippenan 2. results of	Junenonai status in	iprovenieni oj prac	000 control in tails of c		nine or oupreacame.

Study	Chlorid	de Solut			Placeb	0	Weight	Std. Mean Difference
		pivacai				1	-	
	Mean	SD	Total	Mean	SD	Total		IV, Fixed, 95% CI
Carette et al, 1997 (165)	17.3	20.6	77	15.4	25.5	79	18.60%	0.08(-0.23, 0.40)
Iversen et al, 2011 (166)	4	3	37	1.4	3	39	14.00%	0.86 (0.39, 1.33)
Arden et al, 2005 (178)	32	5	120	32	5	108	20.30%	0.00 (-0.26, 0.26)
Fukusaki et al, 1998 (190)	10	8	19	13	7	18	10.00%	-0.39 (-0.04, 0.26)
Karppinen et al, 2001 (197)	20	5	80	20	5	80	18.80%	0.00 (-0.31, 0.31)
Cohen et al, 2015 (201)	6.2	15.8	73	10.2	16.7	72	18.20%	-0.24 (-0.57, 0.08)
Total (95% CI) 406						396	100.00%	0.05 (-0.21, 0.32)
Heterogeneity: Chi ^a = 14.85	9, df = 5 (P = 0.0	07); l ^a =	68%				
Test for overall effect: Z = 0	0.39 (P = 1	Test for overall effect: Z = 0.39 (P = 0.70)						

Std. Mean Difference IV, Random, 95% Cl Carette et al, 1997 Iversen et al, 2011 Arden et al, 2005 Fukusaki et al, 1998 Karppinen et al, 2001 Cohen et al, 2015 Favours (placebo) Favours (steroid)

Study Steroid with Placebo Std. Mean Difference Sodium Chloride Weight Solution or Bupivacaine Mean SD Total Mean SD Total IV, Fixed, 95% CI Iversen et al, 2011 (166) 0.00 (-0.45, 0.45) 1.9 8.2 39 1.9 4.2 37 49.40% 5 Arden et al, 2005 (178) 31 5 108 39 120 50.60% -1.59 (-1.89, 1.30) Total (95% CI) 147 157 100.00% -0.81 (-2.37, 0.76) Heterogeneity: Chi² = 24.24, df = 1 (P < 0.00001); I² = 96% Test for overall effect: Z = 1.01 (P < 0.31)



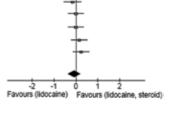
B. Long-term follow-up of 6 months of functional status.

www.painphysicianjournal.com

A. Long-term follow-up of 3 months of functional status.

Study	Lidoca			Lidocaine only			Std. Mean Difference	1	
		h Sodi					Weight		
			lution						Ghai et al, 2015
	or Bi	IDIVIS	aine						
	Mean	SD	Total	Mean	SD	Total		IV, Fixed, 95% CI	Manchikanti et al, 2012
Manchikanti et al, 2012 (167)	4,4	1.7	60	4	1.8	60	17.50%	0.23 (-0.13, 0.59)	Manchikanti et al, 2014
Manchikanti et al, 2012 (172)	3.5	1.9	50	3.8	1.8	50	16.40%	-0.16 (-0.55, 0.23)	
Manchikanti et al, 2014 (179)	4.5	1	60	4.3	1.6	60	17.50%	0.15 (-0.21, 0.51)	Manchikanti et al, 2015
Ghai et al, 2015 (181)	3.5	1.6	35	4.8	1.4	34	13.50%	-0.86 (-1.35, -0.36)	Manchikanti et al, 2014
Manchikanti et al, 2015 (189)	4.3	1.5	60	4.3	1.3	60	17.50%	0.00 (-0.36, 0.36)	Manchikanti et al, 2012
Manchikanti et al, 2014 (193)	4.2	1.5	60	4.2	1.8	60	17.50%	0.00 (-0.36, 0.36)	
Total (95% CI)			325			324	100.00%	-0.08 (-0.34, 0.19)	
Heterogeneity: Chi2 = 14.12, df = 5	(P = 0.01);	12 = 6	5%						
Test for overall effect: Z = 0.57 (P =	0.57)								1

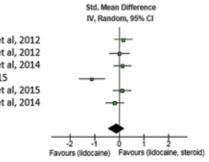
Appendix 3. Results of pain relief improvement of active-control trials of epidural lidocaine compared with epidural lidocaine with steroids.



Std. Mean Difference IV, Random, 95% CI

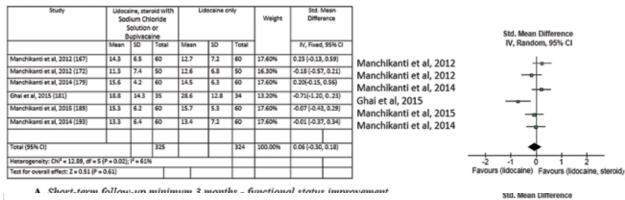
A. Follow-up minimum of 3 months -- pain relief.

Study		Lidocaine, steroid with Sodium															Std. Mean Difference]
	Chlori or Br	de So upivac							Manchikanti et a									
	Mean	SD	Total	Mean	SD	Total	1	IV, Fixed, 95% CI	Manchikanti et a									
Manchikanti et al, 2012 (167)	4.2	1.8	60	3.9	1.8	60	17.30%	0.17 (-0.19, 0.52)	Manchikanti et a									
Manchikanti et al, 2012 (172)	3.4	2	50	3.4	1.8	50	16.60%	0.00 (-0.39, 0.39)	Ghai et al, 2015									
Manchikanti et al, 2014 (179)	4.3	1.4	60	4.1	1.7	60	17.30%	0.13 (-0.23, 0.41)										
Ghai et al, 2015 (181)	3.6	1.6	35	5.3	1.4	34	14.10%	-1.12 (-1.63, -0.61)	Manchikanti et a									
Manchikanti et al, 2015 (189)	4.4	1.7	60	4.2	1.8	60	17.30%	0.11 (-0.24, 0.47)	Manchikanti et a									
Manchikanti et al, 2014 (193)	4	1.6	60	4.3	1.6	60	17.30%	-0.19 (-0.54, 0.17)	1									
Total (95% CI)		-	325			324	100.00%	-0.12 (-0.44, 0.20)	1									
Heterogeneity: Chi2 = 23.37, df = 5	(P = 0.000	3); P	79%						1									
Test for overall effect: Z = 0.74 (P	0.46)								1									

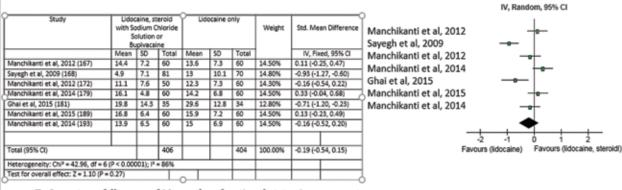


B. Long-term follow-up of 12 months -- pain relief.

Appendix 4. Results of functional status improvement of active control trials of epidural lidocaine compared with epidural lidocaine with steroids.







B. Long-term follow-up of 12 months - functional status improvement.

www.painphysicianjournal.com

REFERENCES

- Manchikanti L, Giordano J, Fellows B, Hirsch JA. Placebo and nocebo in interventional pain management: A friend or a foe – or simply foes? *Pain Physician* 2011; 14:E157-E175.
- Kisaalita NR, Hurley RW, Staud R, Robinson ME. Placebo use in pain management: A mechanism-based educational intervention enhances placebo treatment acceptability. J Pain 2016; 17:257-269.
- George S, Teyhen D, Wu S, Wright A, Dugan J, Yang G, Robinson M, Childs J. {Psychosocial education improves low back pain beliefs: Results from a cluster randomized clinical trial (NCT00373009) in a primary prevention setting. Eur Spine J 2009; 18:1050-1058.
- 4. Chou R, Hashimoto R, Friedly J, Fu R, Dana T, Sullivan S, Bougatsos C, Jarvik J. Pain Management Injection Therapies for Low Back Pain. Technology Assessment Report ESIBo813. (Prepared by the Pacific Northwest Evidence-based Practice Center under Contract No. HHSA 290-2012-00014-1.) Rockville, MD: Agency for Healthcare Research and Quality; July 10, 2015.
- Manchikanti L, Knezevic NN, Boswell MV, Kaye AD, Hirsch JA. Epidural injections for lumbar radiculopathy and spinal stenosis: A comparative systematic review and meta-analysis. *Pain Physician* 2016; 19:E365-E410.
- Manchikanti L, Kaye AD, Hirsch JA. Comment RE: Chou R, Hashimoto R, Friedly J, et al. RE: Epidural corticosteroid injections for radiculopathy and spinal stenosis: A systematic review and meta-analysis. Ann Intern Med 2015; 163:373-381; Ann Intern Med 2016; 164:633.
- Boswell MV, Manchikanti L. Appropriate design and methodologic quality assessment, clinically relevant outcomes are essential to determine the role of epidural corticosteroid injections. Commentary RE: Chou R, Hashimoto R, Friedly J, Fu R, Bougatsos C, Dana T, Sullivan SD, Jarvik J. Epidural corticosteroid injections for radiculopathy and spinal stenosis: A systematic review and meta-analysis. Ann Intern Med 2015; 163:373-381. Evid Based Med 2016; 21:89.
- Manchikanti L, Benyamin RM, Falco FJE, Caraway DL, Datta S, Hirsch JA. Guidelines warfare over interventional techniques: Is there a lack of discourse or straw man? *Pain Physician* 2012;

15:E1-E26.

- Manchikanti L, Benyamin RM, Falco FJ, Kaye AD, Hirsch JA. Do epidural injections provide short- and long-term relief for lumbar disc herniation? A systematic review. *Clin Orthop Relat Res* 2015; 473:1940-1956.
- Manchikanti L, Nampiaparampil DE, Candido KD, Bakshi S, Grider JS, Falco FJE, Sehgal N, Hirsch JA. Do cervical epidural injections provide long-term relief in neck and upper extremity pain? A systematic review. *Pain Physician* 2015; 18:39-60.
- Manchikanti L, Nampiaparampil DE, Manchikanti KN, Falco FJE, Singh V, Benyamin RM, Kaye AD, Sehgal N, Soin A, Simopoulos TT, Bakshi S, Gharibo CG, Gilligan CJ, Hirsch JA. Comparison of the efficacy of saline, local anesthetics, and steroids in epidural and facet joint injections for the management of spinal pain: A systematic review of randomized controlled trials. Surg Neurol Int 2015; 6:S194-S235.
- 12. Kaye AD, Manchikanti L, Abdi S, Atluri S, Bakshi S, Benyamin R, Boswell MV, Buenaventura R, Candido KD, Cordner HJ, Datta S, Doulatram G, Gharibo CG, Grami V, Gupta S, Jha S, Kaplan ED, Malla Y, Mann DP, Nampiaparampil DE, Racz G, Raj P, Rana MV, Sharma ML, Singh V, Soin A, Staats PS, Vallejo R, Wargo BW, Hirsch JA. Efficacy of epidural injections in managing chronic spinal pain: A best evidence synthesis. Pain Physician 2015; 18:E939-E1004.
- Boswell MV, Manchikanti L, Kaye AD, Bakshi S, Gharibo CG, Gupta S, Jha S, Nampiaparampil DE, Simopoulos TT, Hirsch JA. A best-evidence systematic appraisal of the diagnostic accuracy and utility of facet (zygapophysial) joint injections in chronic spinal pain. *Pain Physician* 2015; 18:E497-E533.
- Manchikanti L, Kaye AD, Boswell MV, Bakshi S, Gharibo CG, Grami V, Grider JS, Gupta S, Jha S, Mann DP, Nampiaparampil DE, Sharma ML, Shroyer LN, Singh V, Soin A, Vallejo R, Wargo BW, Hirsch JA. A systematic review and best evidence synthesis of the effectiveness of therapeutic facet joint interventions in managing chronic spinal pain. *Pain Physician* 2015; 18:E535-E582.
- Helm II S, Racz GB, Gerdesmeyer L, Justiz L, Hayek SM, Kaplan ED, El Terany MA, Knezevic NN. Percutaneous and endoscopic adhesiolysis in managing low

back and lower extremity pain: A systematic review and meta-analysis. *Pain Physician* 2016; 19:E245-E282.

- Manchikanti L, Kaye AD, Manchikanti KN, Boswell MV, Pampati V, Hirsch JA. Efficacy of epidural injections in the treatment of lumbar central spinal stenosis: A systematic review. Anesth Pain Med 2015; 5:e23139.
- 17. Manchikanti L, Manchikanti KN, Gharibo CG, Kaye AD. Efficacy of percutaneous adhesiolysis in the treatment of lumbar post surgery syndrome. *Anesth Pain Med* 2016; 6:e26172.
- Simopoulos TT, Manchikanti L, Gupta S, Aydin SM, Kim CH, Solanki D, Nampiaparampil DE, Singh V, Staats PS, Hirsch JA. Systematic review of the diagnostic accuracy and therapeutic effectiveness of sacroiliac joint interventions. *Pain Physician* 2015; 18:E713-E756.
- Manchikanti L, Hirsch JA, Falco FJ, Boswell MV. Management of lumbar zygapophysial (facet) joint pain. World J Orthop 2016; 7:315-337.
- Manchikanti L, Hirsch JA, Kaye AD, Boswell MV. Cervical zygapophysial (facet) joint pain: Effectiveness of interventional management strategies. *Postgrad Med* 2016; 128:54-68.
- 21. Manchikanti L, Staats PS, Nampiaparampil DE, Hirsch JA. What is the role of epidural injections in the treatment of lumbar discogenic pain: A systematic review of comparative analysis with fusion and disc arthroplasty. *Korean J Pain* 2015; 28:75-87.
- 22. Eden J, Levit L, Berg A, Morton S (eds); Committee on Standards for Systematic Reviews of Comparative Effectiveness Research; Institute of Medicine. Finding What Works in Health Care. Standards for Systematic Reviews. The National Academies Press, Washington, DC, 2011.
- 23. Cappola AR, FitzGerald GA. Confluence, not conflict of interest: Name change necessary. JAMA 2015; 314:1791-1792.
- Manchikanti L, Kaye AD, Boswell MV, Hirsch JA. Medical journal peer review: Process and bias. *Pain Physician* 2015; 18:E1-E14.
- Hirsch JA, Manchikanti L, Albuquerque FC, Leslie-Mazwi TM, Lev MH, Linfante I, Mocco J, Rai AT, Schaefer PW, Tarr RW. The peer review process: A primer for JNIS readers. J Neurointerv Surg 2015; [Epub ahead of print].
- 26. Hooper R. Quincy's Lexicon-Medicum. A New Medical Dictionary. London, 1811.

- 27. Jacobs B. Biblical origins of placebo. J R Soc Med 2000; 93:213-214.
- 28. Beecher HK. The powerful placebo. J Am Med Assoc 1955; 159:1602-1606.
- Hróbjartsson A, Gøtzsche PC. Is the placebo powerless? An analysis of clinical trials comparing placebo with no treatment. N Engl J Med 2001; 344:1594-1602.
- Hróbjartsson A, Gøtzsche PC. Placebo interventions for all clinical conditions. Cochrane Database Syst Rev 2010; 1:CD003974.
- Moerman DE, Jonas WB. Deconstructing the placebo effect and finding the meaning response. Ann Intern Med 2002; 136:471-476.
- Wechsler ME, Kelley JM, Boyd IO, Dutile S, Marigowda G, Kirsch I, Israel E, Kaptchuk TJ. Active albuterol or placebo, sham acupuncture, or no intervention in asthma. N Engl] Med 2011; 365:119-126.
- de Craen AJ, Kaptchuk TJ, Tijssen JG, Kleijnen J. Placebos and placebo effects in medicine: Historical overview. J R Soc Med 1999; 92:511-515.
- Kaptchuk TJ, Friedlander E, Kelley JM, Sanchez MN, Kokkotou E, Singer JP, Kowalczykowski M, Miller FG, Kirsch I, Lembo AJ. Placebos without deception: A randomized controlled trial in irritable bowel syndrome. *PLoS One* 2010; 5:e15591.
- Benedetti F, Maggi G, Lopiano L, Lanotte M, Rainero I, Vighetti S, Pollo A. Open versus hidden medical treatments: The patient's knowledge about a therapy affects the therapy outcome. *Preven Treat* 2003; 6:1.
- 36. Online etymology dictionary. Placebo.
- www.etymonline.com/index.php?allowed_in_ frame=o&search=placebo
- 37. Kennedy WP. The nocebo reaction. *Med* World 1961; 95:203-205.
- Colloca L, Grillon C. Understanding placebo and nocebo responses for pain management. Curr Pain Headache Rep 2014; 18:419.
- Dodd S, Dean OM, Vian J, Berk M. A Review of the theoretical and biological understanding of the nocebo and placebo phenomena. *Clin Ther* 2017; 39:469-476.
- 40. Jakovljevic M. The placebo-nocebo response: Controversies and challenges from clinical and research perspective. Eur Neuropsychopharmacol 2014; 24:333-341.
- Benedetti F, Carlino E, Pollo A. How placebos change the patient's brain. Neuropsychopharmacology 2011; 36:339-354.

- Price DD, Finniss DG, Benedetti F. A comprehensive review of the placebo effect: Recent advances and current thought. Annu Rev Psychol 2008; 59:565-590.
- Vase L, Riley III JL, Price DD. A comparison of placebo effects in clinical analgesic trials versus studies of placebo analgesia. *Pain* 2002; 99:443-452.
- Savvas SM, Zelencich LM, Gibson SJ. Should placebo be used routinely for chronic pain in older people? *Maturitas* 2014; 79:389-400.
- Tavel ME. The placebo effect: The good, the bad, and the ugly. Am J Med 2014; 127:484-488.
- 46. Kaptchuk TJ, Miller FG. Placebo effects in medicine. *N Engl J Med* 2015; 373:8-9.
- Finniss DG, Kaptchuk TJ, Miller F, Benedetti F. Biological, clinical, and ethical advances of placebo effects. *Lancet* 2010; 375:686-695.
- Hall KT, Loscalzo J, Kaptchuk TJ. Genetics and the placebo effect: The placebome. *Trends Mol Med* 2015; 21:285-294.
- 49. Rütgen M, Seidel EM, Silani G, Rie anský I, Hummer A, Windischberger C, Petrovic P, Lamm C. Placebo analgesia and its opioidergic regulation suggest that empathy for pain is grounded in self pain. Proc Natl Acad Sci U S A 2015; 112:E5638-E5646.
- Lamm C, Decety J, Singer T. Meta-analytic evidence for common and distinct neural networks associated with directly experienced pain and empathy for pain. *Neuroimage* 2011; 54:2492-2502.
- Colloca L, Enck P, DeGrazia D. Relieving pain using dose-extending placebos: A scoping review. *Pain* 2016; 157:1590-1598.
- 52. Petkovic G, Charlesworth JE, Kelley J, Miller F, Roberts N, Howick J. Effects of placebos without deception compared with no treatment: Protocol for a systematic review and meta-analysis. BMJ Open 2015; 5:e009428.
- 53. Charlesworth JEG, Petkovic G, Kelley JM, Hunter M, Onakpoya I, Roberts N, Miller FG, Howick J. Effects of placebos without deception compared with no treatment: A systematic review and meta-analysis. J Evid Based Med 2017; [Epub ahead of print].
- Butler C, Steptoe A. Placebo responses: An experimental study of psychophysiological processes in asthmatic volunteers. Br J Clin Psychol 1986; 25:173-183.
- Kemeny ME, Rosenwasser LJ, Panettieri RA, Rose RM, Berg-Smith SM, Kline JN. Placebo response in asthma: A robust and objective phenomenon. J Allergy

Clin Immunol 2007; 119:1375-1381.

- Giang DW, Goodman AD, Schieffer RB. Mattson DH, Petrie M, Cohen N, Ader R. Conditioning of cyclophosphamideinduced leukopenia in humans. J Neuropsychiatry Clin Neurosci 1996; 8:194-201.
- Hashish I, Hai HK, Harvey W, Feinmann C, Harris M. Reduction of postoperative pain and swelling by ultrasound treatment: A placebo effect. *Pain* 1988; 33:303-311.
- Merz M, Seiberling M, Höxter G, Hölting M, Wortha HP. Elevation of liver enzymes in multiple dose trials during placebo treatment: are they predictable? J Clin Pharmacol 1997; 37:791-798.
- Kaasinen V, Aalto S, N gren K, Rinne JO. Expectation of caffeine induces dopaminergic responses in humans. Eur J Neurosci 2004; 19:2352-2356.
- Sievenpiper JL, Ezatagha A, Dascalu A. When a placebo is not a 'placebo': A placebo effect on postprandial glycaemia. Br J Clin Pharmacol 2007; 64:546-549.
- Volkow ND, Wang GJ, Ma Y, Fowler JS, Zhu W, Maynard L, Telang F, Vaska P, Ding YS, Wong C, Swanson JM. Expectation enhances the regional brain metabolic and the reinforcing effects of stimulants in cocaine abusers. J Neurosci 2003; 23:11461-11468.
- van der Molen GM, van den Hout MA. Expectancy effects on respiration during lactate infusion. Psychosom Med 1988; 50:439-443.
- 63. Benedetii F, Rainero I, Pollo A. New insights into placebo analgesia. *Curr Opin Anaesthesiol* 2003; 16:515-519.
- 64. Vase L, Vollert J, Finnerup NB, Miao X, Atkinson G, Marshall S, Nemeth R, Lange B, Liss C, Price DD, Maier C, Jensen TS, Segerdahl M. Predictors of the placebo analgesia response in randomized controlled trials of chronic pain: A meta-analysis of the individual data from nine industrially sponsored trials. *Pain* 2015; 156:1795-1802.
- Ribeiro SC, Tandon R, Grunhaus L. The DST as a predictor of outcome in depression: A meta-analysis. Am J Psychiatry 1993; 150:1618-1629.
- Seeman TE, Dubin LF, Seeman M. Religiosity/spirituality and health. A critical review of the evidence for biological pathways. *Am Psychol* 2003; 58:53-63.
- 67. Kelley JM, Kraft-Todd G, Schapira L, Kossowsky J, Riess H. The influence of the patient-clinician relationship on healthcare outcomes: A systematic review and meta-analysis of randomized controlled trials. *PLoS One* 2014; 9:e94207.

- Vits S, Cesko E, Enck P, Hillen U, Schadendorf D, Schedlowski M. Behavioural conditioning as the mediator of placebo responses in the immune system. Philos Trans R Soc Lond B Biol Sci 2011; 366:1799-1807.
- Tilburt JC, Emanuel EJ, Kaptchuk TJ, Curlin FA, Miller FG. Prescribing "placebo treatments": Results of national survey of US internists and rheumatologists. BMJ 2008; 337:a1938.
- Reed PG. Am emerging paradigm for the investigation of spirituality in nursing. Res Nurs Health 1992; 15:349-357.
- Geers AL, Weiland PE, Kosbab K, Landry SJ, Helfer SG. Goal activation, expectations, and the placebo effect. J Pers Soc Psychol 2005; 89:143-159.
- 72. Howick J, Bishop FL, Heneghan C, Wolstenholme J, Stevens S, Hobbs FD, Lewith G. Placebo use in the United Kingdom: Results from a national survey of primary care practitioners. PLoS One 2013; 8:e58247.
- Egorova N, Park J, Orr SP, Kirsch I, Gollub RL, Kong J. Not seeing or feeling is still believing: Conscious and nonconscious pain modulation after direct and observational learning. *Sci Rep* 2015; 5:16809.
- 74. Russell B. Why Men Fight: A Method of Abolishing the International Duel. The Century Co., New York, NY, 1917.
- Moseley JB, O'Malley K, Petersen NJ, Menke TJ, Brody BA, Kuykendall DH, Hollingsworth JC, Ashton CM, Wray NP. A controlled trial of arthroscopic surgery for osteoarthritis of the knee. N Engl J Med 2002; 347:81-88.
- 76. Manchikanti L, Helm S 2nd, Benyamin RM, Hirsch JA. A critical analysis of Obamacare: Affordable care or insurance for many and coverage for few? *Pain Physician* 2017; 20:111-138.
- Manchikanti L, Helm S 2nd, Benyamin RM, Hirsch JA. Evolution of US health care reform. *Pain Physician* 2017; 20:107-110.
- Hirsch JA, Leslie-Mazwi TM, Barr RM, McGinty G, Nicola GN, Patel AB, Manchikanti L. The Burwell roadmap. J Neurointerv Surg 2016; 8:544-546.
- Hirsch JA, Leslie-Mazwi TM, Barr RM, McGinty G, Nicola GN, Silva E 3rd, Manchikanti L. The bundled payments for care improvement initiative. J Neurointerv Surg 2016; 8:547-548.
- Manchikanti L, Falco FJE, Singh V, Hirsch JA. Elusive "doc fix": Groundhog day 2015 for Sustainable Growth Rate

(SGR). Pain Physician 2015; 18:E101-E105.

- Manchikanti L, Staats PS, Boswell MV, Hirsch JA. Analysis of the carrot and stick policy of repeal of the sustainable growth rate formula: The good, the bad, and the ugly. *Pain Physician* 2015; 18:E273-E292.
- Hirsch JA, Leslie-Mazwi TM, Meyers PM, Nicola GN, Manchikanti L. Accountable care. J Neurointerv Surg 2015; 011899.
- Manchikanti L, Hammer M, Boswell MV, Kaye AD, Hirsch JA. Survival strategies for tsunami of ICD-10-CM for interventionalists: Pursue or perish! *Pain Physician* 2015; 18:E685-E712.
- Manchikanti L, Falco FJE, Helm II S, Hirsch JA. First, do no harm by adopting evidence-based policy initiatives: The overselling of ICD-10 by Congress with high expectations. *Pain Physician* 2015; 18:E107-E113.
- Hirsch JA, Leslie-Mazwi TM, Patel AB, Rabinov JD, Gonzalex RG, Barr RM, Nicola GN, Klucznik RP, Prestigiacomo CJ, Manchikanti L. MACRA: Background, opportunities and challenges for the neurointerventional specialist. J Neurointerv Surg 2016; 8:868-874.
- Manchikanti L, Hammer M, Benyamin RM, Hirsch JA. Physician Quality Reporting System (PQRS) for interventional pain management practices: Challenges and opportunities. *Pain Physician* 2016; 19:E15-E32.
- Hirsch JA, Nicola G, McGinty G, Liu RW, Barr RM, Chittle MD, Manchikanti L. ICD-10: History and context. *AJNR Am J Neuroradiol* 2016; 37:596-599.
- Manchikanti L, Helm II S, Benyamin RM, Hirsch JA. Merit-Based Incentive Payment System (MIPS): Harsh choices for interventional pain management physicians. *Pain Physician* 2016; 19:E917-E934.
- Manchikanti L, Singh V, Hirsch JA. Facility payments for interventional pain management procedures: Impact of proposed rules. *Pain Physician* 2016; 19:E957-E984.
- 90. de la Cruz M, Hui D, Parsons HA, Bruera E. Placebo and nocebo effects in randomized double-blind clinical trials of agents for the therapy for fatigue in patients with advanced cancer. *Cancer* 2010; 116:766-774.
- Park H, Qin R, Smith TJ, Atherton PJ, Barton DL, Sturtz K, Dakhil SR, Anderson DM, Flynn K, Puttabasavaiah S, Le-Lindqwister NA, Padula GD, Loprinzi

CL; North Central Cancer Treatment Group N1oC2 (Alliance). A double-blind placebo-controlled study of magnesium supplements to reduce menopausal hot flashes. *Menopause* 2015; 22:627-632.

- Kirsch I. The emperor's new drugs: Medication and placebo in the treatment of depression. Handb Exp Pharmacol 2014; 225:291-303.
- 93. Padula AM, Pressman AR, Vittinghoff E, Grady D, Neuhaus J, Ackerson L, Rudd P, Avins AL. Placebo adherence and mortality in the Heart and Estrogen/Progestin Replacement Study. *Am J Med* 2012; 125:804-810.
- 94. Basu P, Dutta S, Begum R, Mittal S, Dutta PD, Bharti AC, Panda CK, Biswas J, Dey B, Talwar GP, Das BC. Clearance of cervical human papillomavirus infection by topical application of curcumin and curcumin containing polyherbal cream: A phase II randomized controlled study. Asian Pac J Cancer Prev 2013; 14:5753-5759.
- 95. Cobb LA, Thomas GI, Dillard DH, Merendino KA, Bruce RA. An evaluation of internal-mammary-artery ligation by a double-blind technic. N Engl J Med 1959; 260:1115-1118.
- 96. Meissner K, Fässler M, Rücker G, Kleijnen J, Hróbjartsson A, Schneider A, Antes G, Linde K. Differential effectiveness of placebo treatments: A systematic review of migraine prophylaxis. JAMA Intern Med 2013; 173:1941-1951.
- 97. Colloca L, Miller FG. Harnessing the placebo effect: The need for translational research. *Philos Trans R Soc Lond B Biol Sci* 2011; 366:1922-1930.
- Doering BK, Rief W. Utilizing placebo mechanisms for dose reduction in pharmacotherapy. *Trends Pharmacol Sci* 2012; 33:165-172.
- Enck P, Bingel U, Schedlowski M, Rief W. The placebo response in medicine: Minimize, maximize or personalize? Nat Rev Drug Discov 2013; 12:191-204.
- 100. Amanzio M, Benedetti F. Neuropharmacological dissection of placebo analgesia: Expectation-activated opioid systems versus conditioning-activated specific subsystems. J Neurosci 1999; 19:484-494.
- Colloca L, Benedetti F. How prior experience shapes placebo analgesia. *Pain* 2006; 124:126-133.
- 102. Klinger R, Soost S, Flor H, Worm M. Classical conditioning and expectancy in placebo hypoalgesia: A randomized controlled study in patients with atop-

ic dermatitis and persons with healthy skin. *Pain* 2007; 128:31-39.

- 103. Fiorio M, Recchia S, Corra F, Simonetto S, Garcia-Larrea L, Tinazzi M. Enhancing non-noxious perception: Behavioural and neurophysiological correlates of a placebo-like manipulation. *Neuroscience* 2012; 217:96-104.
- 104. Fiorio M, Recchia S, Corra F, Tinazzi M. Behavioural and neurophysiological investigation of the influence of verbal suggestion on tactile perception. *Neuroscience* 2014 258:332-339.
- 105. Aulas JJ, Rosner I. Efficacy of a non-blind placebo prescription. *Encephale* 2003; 29:68-71.
- 106. Bergmann JF, Chassany O, Gandiol J, Deblois P, Kanis JA, Segrestaa JM, Caulin C, Dahan R. A randomised clinical trial of the effect of informed consent on the analgesic activity of placebo and naproxen in cancer pain. *Clin Trials Metaanal* 1994; 29:41-47.
- 107. Dahan R, Caulin C, Figea L, Kanis JA, Caulin F, Segrestaa JM. Does informed consent influence therapeutic outcome? A clinical trial of the hypnotic activity of placebo in patients admitted to hospital. BMJ 1986; 293:363-364.
- Kirsch I, Weixel LJ. Double-blind versus deceptive administration of a placebo. Behav Neurosci 1988; 102:319-323.
- 109. Park LC, Covi L. Nonblind placebo trial: An exploration of neurotic patients' responses to placebo when its inert content is disclosed. Arch Gen Psychiatry 1965; 12:36-45.
- 110. Pollo A, Amanzio M, Casadio C, Maggi G, Benedetti F. Response expectancies in placebo analgesia and their clinical relevance. *Pain* 2001; 93:77-84.
- 111. Sandler AD, Bodfish JW. Open-label use of placebos in the treatment of ADHD: A pilot study. Child Care Health Dev 2008; 34:104-110.
- 112. Chalmers I. The lethal consequences of failing to make full use of all relevant evidence about the effects of medical treatments: The importance of systematic reviews. In: Rothwell PM (ed). Treating Individuals: From Randomised Trials to Personalized Medicine. The Lancet, London, 2007, pp 37-58.
- Foddy B. A duty to deceive: Placebos in clinical practice. Am J Bioeth 2009; 9:4-12.
- Amanzio M, Pollo A, Maggi G, Benedetti F. Response variability to analgesics: A role for non-specific activation of endogenous opioids. *Pain* 2001;

90:205-215.

- Petrovic P, Kalso E, Petersson KM, Andersson J, Fransson P, Ingvar M. A prefrontal non-opioid mechanism in placebo analgesia. *Pain* 2010; 150:59-65.
- Colloca L, Lopiano L, Lanotte M, Benedetti F. Overt versus covert treatment for pain, anxiety, and Parkinson's disease. *Lancet Neurol* 2004; 3:679-684.
- Levine JD, Gordon NC. Influence of the method of drug administration on analgesic response. *Nature* 1984; 312:755-756.
- Colloca L, Benedetti F. Placebos and painkillers: Is mind as real as matter? Nat Rev Neurosci 2005; 6:545-652.
- 119. Carvalho C, Caetano JM, Cunha L, Rebouta P, Kaptchuk TJ, Kirsch I. Openlabel placebo treatment in chronic low back pain: A randomized controlled trial. *Pain* 2016; 157:2766-2772.
- Shaughnessy AF. Placebo plus message of benefit decreases chronic low back pain. Am Fam Physician 2017; 95:456-457.
- 121. Chou R, Huffman L. Guideline for the Evaluation and Management of Low Back Pain: Evidence Review. American Pain Society, Glenview, IL, 2009.
- 122. Levin JH. Prospective, double-blind, randomized placebo-controlled trials in interventional spine: What the highest quality literature tells us. Spine J 2009; 9:690-703.
- Manchikanti L, Shah RV, Datta S, Singh V. Critical evaluation of interventional pain management literature provides inaccurate conclusions. *Spine J* 2009; 9:706-708.
- Chou R. Same trials, different conclusions: Sorting out discrepancies between reviews on interventional procedures of the spine. Spine J 2009; 9:679-689.
- 125. Chou R, Hashimoto R, Friedly J, Fu R, Bougatsos C, Dana T, Sullivan SD, Jarvik J. Epidural corticosteroid injections for radiculopathy and spinal stenosis: A systematic review and meta-analysis. Ann Intern Med 2015; 163:373-381.
- 126. Pinto RZ, Maher CG, Ferreira ML, Hancock M, Oliveira VC, McLachlan AJ, Koes B, Ferreira PH. Epidural corticosteroid injections in the management of sciatica: A systematic review and meta-analysis. Ann Intern Med 2012; 157:865-877.
- 127. Grider JS, Manchikanti L, Carayannopoulos A, Sharma ML, Balog CC, Harned ME, Grami V, Justiz R, Nouri KH, Hayek SM, Vallejo R, Christo PJ. Effectiveness of spinal cord stimulation in chronic spinal pain: A systematic review.

Pain Physician 2016; 19:E33-E54.

- 128. Manchikanti L, Singh V, Derby R, Helm S 2nd, Trescot AM, Staats PS, Prager JP, Hirsch JA. Review of occupational medicine practice guidelines for interventional pain management and potential implications. *Pain Physician* 2008; 11:271-289.
- 129. Manchikanti L, Singh V, Helm S 2nd, Trescot AM, Hirsch JA. A critical appraisal of 2007 American College of Occupational and Environmental Medicine (ACOEM) practice guidelines for interventional pain management: An independent review utilizing AGREE, AMA, IOM, and other criteria. Pain Physician 2008; 11:291-310.
- 130. Manchikanti L, Singh V, Derby R, Schultz DM, Benyamin RM, Prager JP, Hirsch JA. Reassessment of evidence synthesis of occupational medicine practice guidelines for interventional pain management. *Pain Physician* 2008; 11:393-482.
- 131. Wolfer L, Derby R, Lee JE, Lee SH. Systematic review of lumbar provocation discography in asymptomatic subjects with a meta-analysis of false-positive rates. *Pain Physician* 2008; 11:513-538.
- 132. Manchikanti L, Falco FJE, Pampati V, Hirsch JA. Lumbar interlaminar epidural injections are superior to caudal epidural injections in managing lumbar central spinal stenosis. *Pain Physician* 2014; 17:E691-E702.
- 133. Manchikanti L, Singh V, Pampati V, Falco FJE, Hirsch JA. Comparison of the efficacy of caudal, interlaminar, and transforaminal epidural injections in managing lumbar disc herniation: Is one method superior to the other? Korean J Pain 2015; 28:11-21.
- 134. Manchikanti L, Pampati V, Benyamin RM, Boswell MV. Analysis of efficacy differences between caudal and lumbar interlaminar epidural injections in chronic lumbar axial discogenic pain: Local anesthetic alone vs. local combined with steroids. Int J Med Sci 2015; 12:214-222.
- Manchikanti L, Hirsch JA. An update on the management of chronic lumbar discogenic pain. *Pain Manag* 2015; 5:373-386.
- 136. Manchikanti L, Falco FJE. Safeguards to prevent neurologic complications after epidural steroid injections: Analysis of evidence and lack of applicability of controversial policies. *Pain Physician* 2015; 18:E129-E138.
- 137. Manchikanti L, Hirsch JA. Clinical man-

agement of radicular pain. Expert Rev Neurother 2015; 15:681-693.

- Manchikanti L, Boswell MV, Hirsch JA. Innovations in interventional pain management of chronic spinal pain. Expert Rev Neurother 2016; 16:1033-1042.
- Manchikanti L, Benyamin RM. Key safety considerations when administering epidural steroid injections. *Pain Manag* 2015; 5:261-272.
- 140. Chang Chien GC, Knezevic NN, McCormick Z, Chu SK, Trescot Am, Candido KD. Transforaminal versus interlaminar approaches to epidural steroid injections: A systematic review of comparative studies for lumbosacral radicular pain. Pain Physician 2014; 17:E509-E524.
- 141. Bicket M, Gupta A, Brown CH, Cohen SP. Epidural injections for spinal pain: A systematic review and meta-analysis evaluating the "control" injections in randomized controlled trials. Anesthesiology 2013; 119:907-931.
- 142. Cohen SP, Bicket MC, Jamison D, Wilkinson I, Rathmell JP. Epidural steroids: A comprehensive, evidencebased review. *Reg Anesth Pain Med* 2013; 38:175-200.
- 143. Macvicar J, King W, Landers MH, Bogduk N. The effectiveness of lumbar transforaminal injection of steroids: A comprehensive review with systematic analysis of the published data. *Pain Med* 2013; 14:14-28.
- 144. Linden M. Placebo: Unsolved problems for science, and simple conclusions for clinical practice. *Am J Psychiatry* 2017; 174:91-92.
- 145. Dodd S. Current insights in the placebo and nocebo phenomena. *Clin Ther* 2017; 39:456-457.
- 146. Engel A, Rappard G, King W, Kennedy D); Standards Division of the International Spine Intervention Society. The effectiveness and risks of fluoroscopically-guided cervical medial branch thermal radiofrequency neurotomy: A systematic review with comprehensive analysis of the published data. *Pain Med* 2016; 17:658-669.
- 147. Sharma AK, Vorobeychik Y, Wasserman R, Jameson J, Moradian M, Duszynski B, Kennedy DJ; Standards Division of the Spine Intervention Society. The effectiveness and risks of fluoroscopically guided lumbar interlaminar epidural steroid injections: A systematic review with comprehensive analysis of the published data. *Pain Med* 2016; [Epub ahead of print].

- 148. Vorobeychik Y, Sharma A, Smith CC, Miller DC, Stojanovic MP, Lobel SM, Valley MA, Duszynski B, Kennedy DJ; Standards Division of the Spine Intervention Society. The effectiveness and risks of non-image-guided lumbar interlaminar epidural steroid injections: A systematic review with comprehensive analysis of the published data. Pain Med 2016; [Epub ahead of print].
- 149. Pinto RZ, Maher CG, Ferreira ML, Ferreira PH, Hancock M, Oliveira VC, McLachlan AJ, Koes B. Drugs for relief of pain in patients with sciatica: Systematic review and meta-analysis. *BMJ* 2012; 344:e497.
- 150. International Conference on Harmonisation of Technical Requirements for Registration of Pharmaceuticals for Human Use. ICH Harmonised Tripartite Guideline. Choice of Control Group and Related Issues in Clinical Trials E10. July 20, 2000.
- 151. Enck P, Klosterhalfen S, Weimer K. Unsolved, forgotten, and ignored features of the placebo response in medicine. *Clin Ther* 2017; 39:458-468.
- 152. Jonas WB, Crawford C, Colloca L, Kaptchuk TJ, Moseley B, Miller FG, Kriston L, Linde K, Meissner K. To what extent are surgery and invasive procedures effective beyond a placebo response? A systematic review with meta-analysis of randomised, sham controlled trials. BMJ Open 2015; 5:e009655.
- 153. van Kleef M, Barendse GA, Kessels A, Voets HM, Weber WE, de Lange S. Randomized trial of radiofrequency lumbar facet denervation for chronic low back pain. *Spine (Phila Pa* 1976) 1999; 24:1937-1942.
- 154. Leclaire R, Fortin L, Lambert R, Bergeron YM, Rossignol M. Radiofrequency facet joint denervation in the treatment of low back pain: A placebocontrolled clinical trial to assess efficacy. *Spine (Phila Pa* 1976) 2001; 26:1411-1416.
- 155. Freeman BJ, Fraser RD, Cain CM, Hall DJ, Chapple DC. A randomized, doubleblind, controlled trial: Intradiscal electrothermal therapy versus placebo for the treatment of chronic discogenic low back pain. Spine (Phila Pa 1976) 2005; 30:2369-2377.
- 156. Nath S, Nath CA, Pettersson K. Percutaneous lumbar zygapophysial (facet) joint neurotomy using radiofrequency current, in the management of chronic low back pain: A randomized doubleblind trial. Spine (Phila Pa 1976) 2008; 33:1291-1297.

- 157. Buchbinder R, Osborne RH, Ebeling PR, Wark JD, Mitchell P, Wriedt C, Graves S, Staples MP, Murphy B. A randomized trial of vertebroplasty for painful osteoporotic vertebral fractures. N Engl J Med 2009; 361:557-568.
- 158. Kallmes DF, Comstock BA, Heagerty PJ, Turner JA, Wilson DJ, Diamond TH, Edwards R, Gray LA, Stout L, Owen S, Hollingworth W, Ghdoke B, Annesley-Williams DJ, Ralston SH, Jarvik JG. A randomized trial of vertebroplasty for osteoporotic spinal fractures. N Engl J Med 2009; 361:569-579.
- 159. Patel N, Gross A, Brown L, Gekht G. A randomized, placebo-controlled study to assess the efficacy of lateral branch neurotomy for chronic sacroiliac joint pain. *Pain Med* 2012; 13:383-398.
- 160. Manchikanti L, Pampati V, Damron KS. The role of placebo and nocebo effects of perioperative administration of sedatives and opioids in interventional pain management. *Pain Physician* 2005; 8:349-355.
- Wang MT, Grey A, Bolland MJ. Conflicts of interest and expertise of independent commenters in news stories about medical research. CMAJ 2017; 189:E553-E559.
- 162. Manchikanti L, Hirsch JA, Cohen SP, Heavner JE, Falco FJE, Diwan S, Boswell MV, Candido KD, Onyewu O, Zhu J, Sehgal N, Kaye AD, Benyamin RM, Helm II S, Singh V, Datta S, Abdi S, Christo PJ, Hameed H, Hameed M, Vallejo R, Pampati V, Racz GB, Raj PP. Assessment of methodologic quality of randomized trials of interventional techniques: Development of an interventional pain management specific instrument. Pain Physician 2014; 17:E263-E290.
- 163. Furlan AD, Pennick V, Bombardier C, van Tulder M; Editorial Board, Cochrane Back Review Group. 2009 updated method guidelines for systematic reviews in the Cochrane Back Review Group. Spine (Phila Pa 1976) 2009; 34:1929-1941.
- Manchikanti L, Falco FJE, Benyamin RM, Kaye AD, Boswell MV, Hirsch JA. A modified approach to grading of evidence. Pain Physician 2014; 17:E319-E325.
- 165. Carette S, Leclaire R, Marcoux S, Morin F, Blaise GA, St-Pierre A, Truchon R, Parent F, Levésque J, Bergeron V, Montminy P, Blanchette C. Epidural corticosteroid injections for sciatica due to herniated nucleus pulposus. N Engl J Med 1997; 336:1634-1640.
- 166. Iversen T, Solberg TK, Romner B, Wilsgaard T, Twisk J, Anke A, Nygaard O,

Hasvold T, Ingebrigtsen T. Effect of caudal epidural steroid or saline injection in chronic lumbar radiculopathy: Multicentre, blinded, randomised controlled trial. *BMJ* 2011; 343:d5278.

- 167. Manchikanti L, Singh V, Cash KA, Pampati V, Damron KS, Boswell MV. Effect of fluoroscopically guided caudal epidural steroid or local anesthetic injections in the treatment of lumbar disc herniation and radiculitis: A randomized, controlled, double blind trial with a two-year follow-up. *Pain Physician* 2012; 15:273-286.
- 168. Sayegh FE, Kenanidis EI, Papavasiliou KA, Potoupnis ME, Kirkos JM, Kapetanos GA. Efficacy of steroid and nonsteroid caudal epidural injections for low back pain and sciatica: A prospective, randomized, double-blind clinical trial. Spine (Phila Pa 1976) 2009; 34:1441-1447.
- 169. Ackerman WE 3rd, Ahmad M. The efficacy of lumbar epidural steroid injections in patients with lumbar disc herniations. Anesth Analg 2007; 104:1217-1222.
- 170. Dashfield A, Taylor M, Cleaver J, Farrow D. Comparison of caudal steroid epidural with targeted steroid placement during spinal endoscopy for chronic sciatica: A prospective, randomized, double-blind trial. Br J Anaesth 2005; 94:514-519.
- 171. Murakibhavi VG, Khemka AG. Caudal epidural steroid injection: A randomized controlled trial. *Evid Based Spine Care J* 2011; 2:19-26.
- 172. Manchikanti L, Cash KA, McManus CD, Pampati V, Fellows B. Results of 2-year follow-up of a randomized, doubleblind, controlled trial of fluoroscopic caudal epidural injections in central spinal stenosis. *Pain Physician* 2012; 15:371-384.
- 173. Park Y, Lee JH, Park KD, Ahn JK, Park J, Jee H. Ultrasound-guided vs. fluoroscopy-guided caudal epidural steroid injection for the treatment of unilateral lower lumbar radicular pain: A prospective, randomized, single-blind clinical study. Am J Phys Med Rehabil 2013; 92:575-586.
- 174. Huda N, Bansal P, Gupta SM, Ruhela A, Rehman M, Afzal M. The efficacy of epidural depo-methylprednisolone and triamcinolone acetate in relieving the symptoms of lumbar canal stenosis: A comparative study. J Clin Diagn Res 2010; 4:2842-2847.
- 175. Béliveau P. A comparison between epidural anaesthesia with and without corticosteroid in the treatment of sciatica.

Rheumatol Phys Med 1971; 11:40-43.

- 176. Datta R, Upadhyay KK. A randomized clinical trial of three different steroid agents for treatment of low backache through the caudal route. *Med J Armed Forces India* 2011; 67:25-33.
- 177. Dilke TF, Burry HC, Grahame R. Extradural corticosteroid injection in management of lumbar nerve root compression. Br Med J 1973; 2:635-637.
- 178. Arden NK, Price C, Reading I, Stubbing J, Hazelgrove J, Dunne C, Michel M, Rogers P, Cooper C; WEST Study Group. A multicentre randomized controlled trial of epidural corticosteroid injections for sciatica: The WEST study. *Rheumatology (Oxford)* 2005; 44:1399-1406.
- 179. Manchikanti L, Singh V, Cash KA, Pampati V, Falco FJE. A randomized, doubleblind, active-control trial of the effectiveness of lumbar interlaminar epidural injections in disc herniation. *Pain Physician* 2014; 17:E61-E74.
- 180. Lee JH, An JH, Lee SH. Comparison of the effectiveness of interlaminar and bilateral transforaminal epidural steroid injections in treatment of patients with lumbosacral disc herniation and spinal stenosis. Clin J Pain 2009; 25:206-210.
- 181. Ghai B, Kumar K, Bansal D, Dhatt SS, Kanukula R, Batra YK. Effectiveness of parasagittal interlaminar epidural local anesthetic with or without steroid in chronic lumbosacral pain: A randomized, double-blind clinical trial. Pain Physician 2015; 18:237-248.
- 182. Rados I, Sakic K, Fingler M, Kapural L. Efficacy of interlaminar vs transforaminal epidural steroid injection for the treatment of chronic unilateral radicular pain: Prospective, randomized study. *Pain Med* 2011; 12:1316-1321.
- 183. Park KD, Lee J, Jee H, Park Y. Kambin triangle versus the supraneural approach for the treatment of lumbar radicular pain. Am J Phys Med Rehabil 2012; 91:1039-1050.
- 184. Amr YM. Effect of addition of epidural ketamine to steroid in lumbar radiculitis: One-year follow-up. *Pain Physician* 2011; 14:475-481.
- 185. Pirbudak L, Karakurum G, Oner U, Gulec A, Karadasli H. Epidural corticosteroid injection and amitriptyline for the treatment of chronic low back pain associated with radiculopathy. *Pain Clinic* 2003; 15:247-253.
- 186. Ghai B, Bansal D, Kay JP, Vadaje KS, Wig J. Transforaminal versus parasagittal interlaminar epidural steroid injection in

low back pain with radicular pain: A randomized, double-blind, active-control trial. *Pain Physician* 2014; 17:277-290.

- 187. Wilson-MacDonald J, Burt G, Griffin D, Glynn C. Epidural steroid injection for nerve root compression. A randomised, controlled trial. J Bone Joint Surg Br 2005; 87:352-355.
- 188. Candido KD, Rana MV, Sauer R, Chupatanakul L, Tharian A, Vasic V, Knezevik NN. Concordant pressure paresthesia during interlaminar lumbar epidural steroid injections correlates with pain relief in patients with unilateral radicular pain. Pain Physician 2013; 16:497-511.
- 189. Manchikanti L, Cash KA, McManus CD, Damron KS, Pampati V, Falco FJE. A randomized, double-blind controlled trial of lumbar interlaminar epidural injections in central spinal stenosis: 2-year follow-up. Pain Physician 2015; 18:79-92.
- 190. Fukusaki M, Kobayashi I, Hara T, Sumikawa K. Symptoms of spinal stenosis do not improve after epidural steroid injection. Clin J Pain 1998; 14:148-151.
- 191. Friedly JL, Comstock BA, Turner JA, Heagerty PJ, Deyo RA, Sullivan SD, Bauer Z, Bresnahan BW, Avins AL, Nedeljkovic SS, Nerenz DR, Standaert C, Kessler L, Akuthota V, Annaswamy T, Chen A, Diehn F, Firtch W, Gerges FJ, Gilligan C, Goldberg H, Kennedy DJ, Mandel S, Tyburski M, Sanders W, Sibell D, Smuck M, Wasan A, Won L, Jarvik JG. A randomized trial of epidural glucocorticoid injections for spinal stenosis. N Engl J Med 2014; 371:11-21.
- 192. Vad VB, Bhat AL, Lutz GE, Cammisa F. Transforaminal epidural steroid injections in lumbosacral radiculopathy: A prospective randomized study. Spine (Phila Pa 1976) 2002; 27:11-16.
- 193. Manchikanti L, Cash KA, Pampati V, Falco FJE. Transforaminal epidural injections in chronic lumbar disc herniation: A randomized, double-blind, active-control trial. *Pain Physician* 2014; 17:E489-E501.
- 194. Koh WU, Choi SS, Park SY, Joo EY, Kim SH, Lee JD, Shin JY, Suh JH, Leem JG, Shin JW. Transforaminal hypertonic saline for the treatment of lumbar lateral canal stenosis: A double-blinded, randomized, active-control trial. *Pain Physician* 2013; 16:197-211.
- 195. Ghahreman A, Ferch R, Bogduk N. The efficacy of transforaminal injection of steroids for the treatment of lumbar radicular pain. *Pain Med* 2010; 11:1149-1168.

- 196. Jeong HS, Lee JW, Kim SH, Myung JS, Kim JH, Kang HS. Effectiveness of transforaminal epidural steroid injection by using a preganglionic approach: A prospective randomized controlled study. *Radiology* 2007; 245:584-590.
- 197. Karppinen J, Malmivaara A, Kurunlahti M, Kyllönen E, Pienimäki T, Nieminen P, Ohinmaa A, Tervonen O, Vanharanta H. Periradicular infiltration for sciatica: A randomized controlled trial. Spine (Phila Pa 1976) 2001; 26:1059-1067.
- 198. Riew KD, Yin Y, Gilula L, Bridwell KH, Lenke LG, Lauryssen C, Goette K. The effect of nerve-root injections on the need for operative treatment of lumbar radicular pain: A prospective, randomized, controlled, double-blind study. J Bone Joint Surg Am 2000; 82:1589-1593.
- 199. Tafazal S, Ng L, Chaudhary N, Sell P. Corticosteroids in peri-radicular infiltration for radicular pain: A randomised double blind controlled trial: One year results and subgroup analysis. *Eur Spine* J 2009; 18:1220-1225.
- 200. Ng L, Chaudhary N, Sell P. The efficacy of corticosteroids in periradicular infiltration for chronic radicular pain: A randomized, double-blind, controlled trial. *Spine (Phila Pa* 1976) 2005; 30:857-862.
- 201. Cohen SP, Hanling S, Bicket MC, White RL, Veizi E, Kurihara C, Zhao Z, Hayek S, Guthmiller KB, Griffith SR, Gordin V, White MA, Vorobeychik Y, Pasquina PF. Epidural steroid injections compared with gabapentin for lumbosacral radicular pain: Multicenter randomized double blind comparative efficacy study. *BMJ* 2015; 350:h1748.
- 202. Becker C, Heidersdorf S, Drewlo S, de Rodriguez SZ, Krämer J, Willburger RE. Efficacy of epidural perineural injections with autologous conditioned serum for lumbar radicular compression: An investigator-initiated, prospective, double-blind, reference controlled study. *Spine (Phila Pa 1976)* 2007; 32:1803-1808.
- 203. Kennedy DJ, Plastaras C, Casey E, Visco CJ, Rittenberg JD, Conrad B, Sigler J, Dreyfuss P. Comparative effectiveness of lumbar transforaminal epidural steroid injections with particulate versus nonparticulate corticosteroids for lumbar radicular pain due to intervertebral disc herniation: A prospective, randomized, double-blind trial. *Pain Med* 2014; 15:548-555.
- 204. Manchikanti L, Singh V, Falco FJE, Cash KA, Pampati V. Evaluation of lumbar facet joint nerve blocks in managing chronic low back pain: A random-

ized, double-blind, controlled trial with a 2-year follow-up. *Int J Med Sci* 2010; 7:124-135.

- 205. Manchikanti L, Singh V, Falco FJE, Cash KA, Pampati V, Fellows B. The role of thoracic medial branch blocks in managing chronic mid and upper back pain: A randomized, double-blind, active control trial with a 2-year follow-up. Anesthesiol Res Pract 2012; 2012:585806.
- 206. Manchikanti L, Singh V, Falco FJE, Cash KA, Fellows B. Comparative outcomes of a 2-year follow-up of cervical medial branch blocks in management of chronic neck pain: A randomized, double-blind controlled trial. *Pain Physician* 2010; 13:437-450.
- 207. Arner S, Lindblom U, Meyerson BA, Molander C. Prolonged relief of neuralgia after regional anesthetic block. A call for further experimental and systematic clinical studies. *Pain* 1990; 43:287-297.
- 208. Lavoie PA, Khazen T, Filion PR. Mechanisms of the inhibition of fast axonal transport by local anesthetics. *Neuropharmacology* 1989; 28:175-181.
- 209. Cassuto J, Sinclair R, Bonderovic M. Anti-inflammatory properties of local anesthetics and their present and potential clinical implications. *Acta Anaesthesiol Scand* 2006; 50:265-282.
- 210. Tachihara H, Sekiguchi M, Kikuchi S, Konno S. Do corticosteroids produce additional benefit in nerve root infiltration for lumbar disc herniation. Spine (Phila Pa 1976) 2008; 33:743-747.
- 211. Sato C, Sakai A, Ikeda Y, Suzuki H, Sakamoto A. The prolonged analgesic effect of epidural ropivacaine in a rat model of neuropathic pain. Anesth Analg 2008; 106;313-320.
- 212. Mao J, Chen LL. Systemic lidocaine for neuropathic pain relief. *Pain* 2000; 87:7-17.
- 213. Pasqualucci A. Experimental and clinical studies about the preemptive analgesia with local anesthetics. Possible reasons of the failure. *Minerva Anestesiol* 1998; 64:445-457.
- 214. Manchikanti L, Cash KA, Pampati V, Malla Y. Fluoroscopic cervical epidural injections in chronic axial or disc-related neck pain without disc herniation, facet joint pain, or radiculitis. J Pain Res 2012; 5:227-236.
- 215. Manchikanti L, Cash KA, Pampati V, Malla Y. Two-year follow-up results of fluoroscopic cervical epidural injections in chronic axial or discogenic neck pain: A randomized, double-blind, controlled trial. Int J Med Sci 2014; 11:309-320.

- 216. Manchikanti L, Malla Y, Cash KA, Mc-Manus CD, Pampati V. Fluoroscopic epidural injections in cervical spinal stenosis: Preliminary results of a randomized, double-blind, active control trial. *Pain Physician* 2012; 15:E59-E70.
- 217. Manchikanti L, Malla Y, Cash KA, McManus CD, Pampati V. Fluoroscopic cervical interlaminar epidural injections in managing chronic pain of cervical post-surgery syndrome: Preliminary results of a randomized, double-blind active control trial. *Pain Physician* 2012; 15:13-26.
- 218. Indahl A, Kaigle AM, Reikeräs O, Holm SH. Interaction between the porcine lumbar intervertebral disc, zygapophysial joints, and paraspinal muscles. *Spine* (*Phila Pa* 1976) 1997; 22:2834-2840.
- 219. Indahl A, Kaigle A, Reikerås O, Holm S. Electromyographic response of the porcine multifidus musculature after nerve stimulation. Spine (Phila Pa 1976) 1995; 20:2652-2658.
- 220. Pham Dang C, Lelong A, Guilley J, Nguyen JM, Volteau C, Venet G, Perrier C, Lejus C, Blanloeil Y. Effect on neurostimulation of injectates used for perineural space expansion before placement of a stimulating catheter: Normal saline versus dextrose 5% in water. *Reg Anesth Pain Med* 2009; 34:398-403.
- 221. Tsui BC, Kropelin B, Ganapathy S, Finucane B. Dextrose 5% in water: Fluid medium maintaining electrical stimulation of peripheral nerve during stimulating catheter placement. Acta Anaesthesiol Scand 2005; 49:1562-1565.
- 222. Bhatia MT, Parikh LCJ. Epidural saline therapy in lumbo-sciatic syndrome. J Indian Med Assoc 1966; 47:537-542.
- 223. Gupta AK, Mital VK, Azmi RU. Observations of the management of lumbosciatic syndromes (sciatica) by epidural saline. J Indian Med Assoc 1970; 54:194-196.
- 224. Carette S, Marcoux S, Truchon R, Grondin C, Gagnon J, Allard Y, Latulippe M. A controlled trial of corticosteroid injections into facet joints for chronic low back pain. N Engl J Med 1991; 325:1002-1007.
- 225. Carette S, Leclaire R, Marcoux S, Morin F, Blaise GA, St-Pierre A, Truchon R, Parent F, Levesque J, Bergeron V, Montminy P, Blanchette C. Epidural corticosteroid injections for sciatica due to herniated nucleus pulposus. N Engl J Med 1997; 336:1634-1640.
- 226. Cohen SP, Strassels SA, Kurihara C, Crooks MT, Erdek MA, Forsythe A, Marcuson M. Outcome predictors for sacroiliac joint (lateral branch) radiofrequency

denervation. *Reg Anesth Pain Med* 2009; 34:206-214.

- 227. Leclaire R, Fortin L, Bergeron Y, Lambert R, Rossignol. In response to: Radiofrequency neurotomy for chronic lumbar facet pain – interpreting the evidence. *Pain Pract* 2010; 10:261-262.
- 228. Buchbinder R, Golmohammadi K, Johnston RV, Owen RJ, Homik J, Jones A, Dhillon SS, Kallmes DF, Lambert RG. Percutaneous vertebroplasty for osteoporotic vertebral compression fracture. Cochrane Database Syst Rev 2015; 4:CD006349.
- 229. Böcker W, Schieker M, Stengel D, Birkenmaier C, Huber-Wagner S, Rueger J, Mutschler W. Can vertebroplasty still be responsibly used for treatment of osteoporotic vertebral fractures? Results of two randomized placebo-controlled trials. Unfallchirurg 2010; 113:65-68.
- 230. Kallmes DF, Cornstock BA, Heagerty PJ, Turner JA, Wilson DJ, Diamond TH, Edwards R, Gray LA, Stout L, Owen S, Hollingworth W, Ghdoke B, Annesley-Williams DJ, Ralston SH, Jarvik JG. A randomized trial of vertebroplasty for osteoporotic spinal fractures. N Engl J Med 2009; 361:569-579.
- Buchbinder R, Osborne RH, Ebeling PR, Wark JD, Mitchell P, Wriedt C, Graves S, Staples MP, Murphy B. A randomized trial of vertebroplasty for painful osteoporotic vertebral fractures. N Engl J Med 2009; 361:557-568.
- 232. Weber MA. Vertebroplasty for pain reduction in osteoporotic vertebral fracture: possibly only a placebo effect]. *Radiologe* 2010; 50:325-326.
- 233. Tan HY, Wang LM, Zhao L, Liu YL, Song RP. A prospective study of percutaneous vertebroplasty for chronic painful osteoporotic vertebral compression fracture. *Pain Res Manag* 2015; 20:e8-e11.
- 234. Liu JT, Liao WJ, Tan WC, Lee JK, Liu CH, Chen YH, Lin TB. Balloon kyphoplasty versus vertebroplasty for treatment of osteoporotic vertebral compression fracture: A prospective, comparative, and randomized clinical study. Osteoporos Int 2010; 21:359-364.
- 235. Wang J, Chen M, DU J. Therapeutic effect of conservative treatment of refracture in cemented vertebrae after percutaneous vertebroplasty for osteoporotic vertebral compression fracture]. Nan Fang Yi Ke Da Xue Xue Bao 2016; 36:277-281.
- 236. Manchikanti L, Pampati V, Hirsch JA. Utilization of interventional techniques

in managing chronic pain in Medicare population from 2000 to 2014: An analysis of patterns of utilization. *Pain Physician* 2016; 19:E531-E546.

- 237. Manchikanti L, Pampati V, Hirsch JA. Retrospective cohort study of usage patterns of epidural injections for spinal pain in the US fee-for-service Medicare population from 2000 to 2014. BMJ Open 2016; 6:e013042.
- 238. Manchikanti L, Hirsch JA, Pampati V, Boswell MV. Utilization of facet joint and sacroiliac joint interventions in Medicare population from 2000 to 2014: Explosive growth continues! *Curr Pain Headache Rep* 2016; 20:58.
- 239. Manchikanti L, Hansen H, Pampati V, Falco FJE. Utilization and growth patterns of sacroiliac joint injections from 2000 to 2011 in the Medicare population. *Pain Physician* 2013; 16:E379-E390.
- 240. Hirsch JA, Chandra RV, Pampati V, Barr JD, Brook AL, Manchikanti L. Analysis of vertebral augmentation practice patterns: A 2016 update. J Neurointerv Surg 2016; [Epub ahead of print].
- 241. Howick J, Friedemann C, Tsakok M, Watson R, Tsakok T, Thomas J, Perera R, Fleming S, Heneghan C. Are treatments more effective than placebos? A systematic review and meta-analysis. *PLoS One* 2013; 8:e62599.
- 242. Chavarria V, Vian J, Pereira C, Data-Franco J, Fernandes BS, Berk M, Dodd S. The placebo and nocebo phenomena: Their clinical management and impact on treatment outcomes. *Clin Ther* 2017; 39:477-486.
- 243. Corsi N, Colloca L. Placebo and nocebo effects: The advantage of measuring expectations and psychological factors. *Front Psychol* 2017; 8:308.
- 244. Koog YH. Effect of placebo acupuncture over no-treatment: A simple model incorporating the placebo and nocebo effects. *Complement Ther Med* 2016; 24:69-72.
- 245. Madsen MV, Gøtzsche PC, Hróbjartsson A. Acupuncture treatment for pain: Systematic review of randomised clinical trials with acupuncture, placebo acupuncture, and no acupuncture groups. *BMJ* 2009; 338:a3115.
- 246. Linde K, Niemann K, Schneider A, Meissner K. How large are the nonspecific effects of acupuncture? A metaanalysis of randomized controlled trials. *BMC Med* 2010; 8:75.
- 247. Koog YH, We SR, Min BI. Three-armed trials including placebo and no-treat-

ment groups may be subject to publication bias: Systematic review. *PLoS One* 2011; 6:e20679.

- 248. We SR, Koog YH, Park MS, Min Bl. Placebo effect was influenced by publication year in three-armed acupuncture trials. *Complement Ther Med* 2012; 20:83-92.
- 249. Koog YH, Jung WY. Time course of placebo effect of acupuncture on pain: A systematic review. *ISRN Pain* 2013; 2013:204108.
- 250. Koog YH, Lee JS, Wi H. Clinically meaningful nocebo effect occurs in acupuncture treatment: A systematic review. J Clin Epidemiol 2014; 67:858-869.
- 251. Kaptchuk TJ, Stason WB, Davis RB, Legedza AR, Schnyer RN, Kerr CE, Stone DA, Nam BH, Kirsch I, Goldman RH. Sham device v inert pill: Randomised controlled trial of two placebo treatments. *BMJ* 2006; 332:391-397.
- 252. Koog YH, Lee JS, Wi H. Response to letter: Nocebo and placebo effects may not be separate in acupuncture. J Clin Epidemiol 2014; 67:1375-1376.
- 253. Moerman DE. Against the placebo effect: A personal point of view. *Complement Ther Med* 2013; 21:125-130.
- 254. Kaptchuk TJ. Placebo studies and ritual theory: A comparative analysis of Navajo, acupuncture and biomedical healing. *Philos Trans R Soc Lond B Biol Sci* 2011; 366:1849-1858.
- 255. Gerdesmeyer L, Kleuter T, Rahlfs V, Al Muderis M, Saxena A, Gollwitzer H, Harrasser N, Stukenberg M, Prehn-Kristensen A. Randomized placebo controlled placebo trial to determine the placebo effect size. *Pain Physician* 2017; in press.
- 256. Gollwitzer H, Saxena A, DiDomenico LA, Galli L, Bouché RT, Caminear DS, Fullem B, Vester JC, Horn C, Banke IJ, Burgkart R, Gerdesmeyer L. Clinically relevant effectiveness of focused extracorporeal shock wave therapy in the treatment of chronic plantar fasciitis: A randomized, controlled multicenter study. J Bone Joint Surg Am 2015; 97:701-708.
- 257. Maffulli G, Hemmings S, Maffulli N. Assessment of the effectiveness of extracorporeal shock wave therapy (ESWT) for soft tissue injuries (ASSERT): An online database protocol. *Transl Med UniSa* 2014; 10:46-51.
- 258. Aqil A, Siddiqui MR, Solan M, Redfern DJ, Gulati V, Cobb JP. Extracorporeal shock wave therapy is effective in treat-

ing chronic plantar fasciitis: A metaanalysis of RCTs. *Clin Orthop Relat Res* 2013; 471:3645-3652.

259. Saxena A, Fournier M, Gerdesmeyer L, Gollwitzer H. Comparison between extracorporeal shockwave therapy, placebo ESWT and endoscopic plantar fasciotomy for the treatment of chronic plantar heel pain in the athlete. *Muscles Ligaments Tendons J* 2013; 2:312-316.

260. Gollwitzer H, Diehl P, von Korff A, Rahlfs VW, Gerdesmeyer L. Extracorporeal shock wave therapy for chronic painful heel syndrome: A prospective, double blind, randomized trial assessing the efficacy of a new electromagnetic shock wave device. J Foot Ankle Surg 2007; 46:348-357.