Randomized Trial

Effect of Concomitant Pain Medications on Response to Pregabalin in Patients with Postherpetic Neuralgia or Spinal Cord Injury-Related Neuropathic Pain

Stephan A. Schug, MD¹, Bruce Parsons, MD, PhD², Mary Almas, MS², and Ed Whalen, PhD²

From: ¹University of Western Australia and the Royal Perth Hospital, Perth, Australia; ²Pfizer, New York, NY, USA

Address Correspondence: Stephan A. Schug, MD University of Western Australia and the Royal Perth Hospital Australia, 6001 E-mail: stephan.schug@uwa.edu.au

Disclaimer: Please see funding/ support and conflict of interest sections on p. E62. Conflict of interest: Each author certifies that he or she, or a member of his or her immediate family, has no commercial association (i.e., consultancies, stock ownership, equity interest, patent/licensing arrangements, etc.) that might pose a conflict of interest in connection with the submitted manuscript.

Manuscript received: 12-16-2016 Revised manuscript received: 06-20-2016 Accepted for publication: 06-28-2016

Free full manuscript: www.painphysicianjournal.com **Background:** Patients with neuropathic pain (NeP) often receive combination therapy with multiple agents in the hopes of improving both pain and any comorbidities that may be present. While pregabalin is often recommended as a first-line treatment of NeP, few studies have examined the effects of concomitant medications on the efficacy of pregabalin.

Objective: To examine the effects of concomitant medications on the efficacy and safety of pregabalin for the treatment of NeP.

Study Design: Data were derived from 7 randomized placebo-controlled trials of pregabalin (150, 300, 600, and flexible 150 – 600 mg/d) for the treatment of postherpetic neuralgia (PHN) and 2 randomized placebo-controlled trials for the treatment of NeP due to spinal cord injury (SCI-NeP). On each day, patients rated the severity of their pain and pain-related sleep interference (PRSI) over the previous 24 hours on a scale from 0 to 10, with higher scores indicating greater severity. Patients were also continually monitored for the occurrence of adverse events.

Setting: A pooled retrospective analyses of data from randomized clinical trials.

Methods: Changes from baseline in mean weekly pain and PRSI scores were compared between patients who received concomitant NeP medications and patients who did not receive concomitant NeP medications. Results of these comparisons are presented separately for the PHN (through 4, 8, and 12 weeks) and SCI-NeP (through 12 weeks) cohorts. Common adverse events are also presented for each treatment group.

Results: Pregabalin significantly improved both pain and PRSI scores relative to placebo at most dose levels and time points examined. Notably, little difference was observed in the extent of therapeutic response to pregabalin between patients who received concomitant NeP medications and patients who did not receive concomitant NeP medications. Additionally, the profile of treatment-emergent adverse events appeared to be largely unaffected by the use of concomitant NeP medications in the pooled patient population.

Limitations: Our analysis is limited in that the original trials of pregabalin were not powered to examine the effects of concomitant NeP medications.

Conclusions: The data presented here demonstrate that therapeutic response to pregabalin and the occurrence of adverse events in patients with NeP are generally unaffected by the concurrent use of other NeP medications.

Trial Registration numbers: NCT00159666; NCT00301223; NCT00407745

Key words: Pregabalin, neuropathic pain, pain-related sleep interference, concomitant medications, postherpetic neuralgia, spinal cord injury, efficacy, safety

Pain Physician 2017; 20:E53-E63

europathic pain (NeP) is a specific type of pain resulting from a lesion or disease of the somatosensory nervous system (1,2). A variety of treatment options exist for the management of NeP, including antiepileptic drugs, tricyclic antidepressants, serotonin-norepinephrine reuptake inhibitors, opioids, and tramadol (2-4). Despite the variety of agents available, NeP is difficult to manage. This is due in part to the severe and chronic nature of NeP and to the fact that patients with NeP often present with one or more comorbidities. For example, patients with NeP often experience disturbed sleep, anxiety, depression, and report low overall health-related quality of life (5-9). As a result, patients often receive combination therapy with multiple agents in the hopes of improving both pain and any comorbidities that may be present (10).

Pregabalin is recommended as a first-line treatment for certain types of NeP (4,11-13). It is approved in the United States for the treatment of painful diabetic peripheral neuropathy (pDPN), postherpetic neuralgia (PHN), neuropathic pain due to spinal cord injury (SCI-NeP), fibromyalgia, and as adjunct therapy for partial onset seizures (14). The analgesic, anxiolytic, and anticonvulsant properties of pregabalin are thought to be attributed to its binding to the $\alpha 2\delta$ subunit of voltage gated neuronal calcium channels and the resulting modulation of excitatory neurotransmitter release (15,16). The potential for pregabalin to interact with other drugs is low due to its lack of plasma protein binding, bypassing hepatic metabolism, and being excreted unchanged in the urine (17). While this may make pregabalin a candidate agent for use in concert with other agents, few studies have been conducted of pregabalin-based combination therapy (18). Specifically, it is unknown whether the concomitant use of other NeP agents augments or potentially diminishes the effects of pregabalin. The purpose of the current study therefore was to examine the effect of concomitant NeP medications on therapeutic response to pregabalin in patients with NeP.

METHODS

Study Design

Data were derived from 9 randomized placebocontrolled trials of pregabalin for the treatment of PHN or SCI-NeP. Patients with pDPN were not included in the current analysis because clinical trials of pregabalin for the treatment of pDPN, unlike trials for PHN or SCI-NeP, did not allow the concomitant use of other NeP medications. Data from 7 PHN trials were pooled to comprise the PHN cohort, whereas data from 2 SCI trials were pooled to comprise the SCI-NeP cohort (Table 1). Individual trials within the PHN and SCI-NeP cohorts shared similar inclusion and exclusion criteria (19-27). All patients were \geq 18 years of age and were required to have a pain severity score \geq 4 on a scale from 0 to 10 at randomization.

All patients provided informed consent before participation, and all studies were conducted in compliance with the ethics principles originating in or derived from the Declaration of Helsinki, internal review board requirements, and Good Clinical Practices guidelines.

Treatment Groups

Treatments arms included placebo, 150 mg/d fixeddose pregabalin, 300 mg/d fixed-dose pregabalin, 600 mg/d fixed-dose pregabalin, and 150 – 600 mg/d flexible dose pregabalin in the PHN trials, while treatment arms included placebo and 150 – 600 mg/d flexible dose pregabalin in the SCI-NeP trials. Within each treatment arm, patients were classified into 2 groups based on their use of concomitant NeP medications. Patients receiving opioids, antiepileptic drugs, tricyclic antidepressants, serotonin-norepinephrine reuptake inhibitors, or tramadol were included in the + concomitant NeP medications groups, whereas all other patients were included in the - concomitant NeP medications group.

Efficacy Analyses

Each day, patients rated the severity of their pain and pain-related sleep interference (PRSI) over the previous 24 hours on a scale from 0 to 10, with higher scores indicating greater severity. Changes in pain and PRSI scores were analyzed through 4, 8, and 12 weeks for the PHN cohort and through 12 weeks for the SCI cohort. First, changes in pain and PRSI scores were compared between placebo and each pregabalin treatment arm in the - concomitant NeP medications group. Then changes in pain and PRSI scores were compared between placebo and each pregabalin treatment arm in the + concomitant NeP medications group.

Finally, changes in pain and PRSI scores were compared between the - concomitant NeP medications group and the + concomitant medications group within each treatment arm, including placebo.

All efficacy analyses of pain and PRSI utilized a mixed-model repeated measures (MMRM) model with

change from baseline in pain and PRSI as dependent variables (separate models for each); treatment, study, patients, week, and group as covariates; and interaction terms such as treatment by group and treatment by group by week. MMRM is a likelihood-based analysis that, in contrast to last-observation or baseline-observation carried forward approaches, uses all observed values from individual patients to compensate for missing values without explicitly imputing any data. The advantage of this approach is that all data are used to fit the model assumed for the response and, under a missing at random assumption, the true treatment effect is likely not to be either under- or over-estimated.

To support these primary efficacy analyses, additional sensitivity analyses were done that took into account the duration of concomitant NeP medication use. For these sensitivity analyses patients were only included in the + concomitant NeP medication group if they received concurrent NeP medication for \geq 7 days. Patients who did not receive concurrent NeP medications or who received them for < 7 days were included in the - concomitant NeP medications group. Treatment groups were then compared as described for the primary analyses.

Safety

The combined PHN and SCI-NeP data set was analyzed for the incidence of adverse events (AEs). Weighted incidence rates were calculated for each event and those occurring in \geq 5% of patients, in either the placebo or pregabalin (all doses combined) treatment arms, were reported for the - and + concomitant NeP medications groups. A Cochran-Mantel-Haenszel test was then used to analyze the risk difference (95% CI) between pregabalin and placebo treatment arms in the - and + concomitant NeP medications groups. Risk difference is calculated by subtracting the absolute risk with placebo from the absolute risk with pregabalin to determine the level of risk that can be attributed to treatment.

RESULTS

Efficacy in PHN Studies

Overall, 1,401 patients were included in the PHN analysis and the percentage of patients who

Study	Treatment period	Treatment arm	
PHN ^a			
Study 1008-030 (19)	5-week treatment	PBO PGB 150 mg/d ^b	
Sabatowski et al (21)	1-week dose escalation 7-week dose maintenance	PBO PGB 150 mg/d PGB 300 mg/d	
Dworkin et al (20)	1-week dose escalation 7-week dose maintenance	PBO PGB 600 mg/d ^c	
Freynhagen et al (22)	4-week dose escalation 8-week dose maintenance	PBO PGB 600 mg/d PGB 150 – 600 mg/d ^d	
van Seventer et al (24)	1-week dose escalation 12-week dose maintenance	PBO PGB 150 mg/d PGB 300 mg/d PGB 600 mg/d	
Stacey et al (25)	4-week treatment	PBO PGB 300 mg/d PGB 150 – 600 mg/d ^d	
Guan et al <u>(</u> 26)	4-week dose optimization 4-week dose maintenance	PBO PGB 150 – 600 mg/d ^d	
SCI-NeP			
Siddal et al (23)	3-week dose optimization 9-week dose maintenance	PBO PGB 150 – 600 mg/d ^d	
Cardenas et al (27)	4-week dose optimization 12-week dose maintenance	PBO PGB 150 – 600 mg/d ^d	

Table 1. Studies included in the 2 pooled analyses.

^a The studies by Freynhagen et al and Guan et al also enrolled patients with painful diabetic peripheral neuropathy who were excluded from the current analysis.

^b This study also utilized a pregabalin 75 mg/d treatment arm that was not included in the current analysis, since it is below the recommended starting dose for postherpetic neuralgia patients.

^c Patients received 600 or 300 mg/d based on creatinine clearance, resulting in their receiving comparable doses.

^d Indicates flexible dosing.

PBO = placebo; PGB = pregabalin.

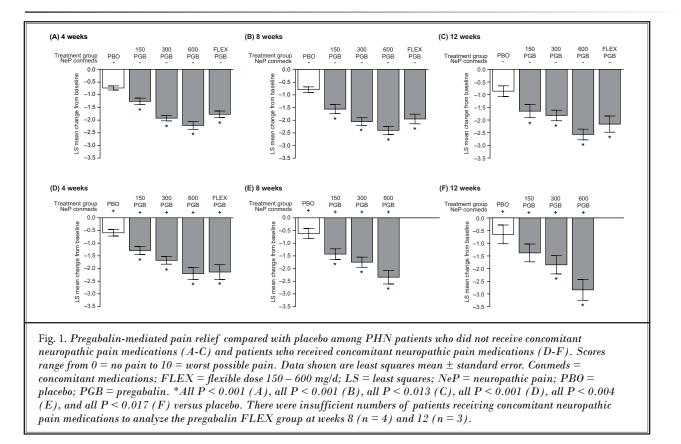
received concomitant NeP medications ranged from 15% – 40% across all treatment arms. Patient demographics were similar between the - and + concomitant NeP medications groups in each treatment arm (Table 2).

The analgesic effects of pregabalin were first examined in patients who did not receive concomitant NeP medications. As expected, all doses of pregabalin significantly improved mean pain scores compared with placebo through 4, 8, and 12 weeks of treatment (Fig. 1A-C). Similar results were evident when the analgesic effects of pregabalin were examined in patients who received concomitant NeP medications (Fig. 1D-F). The lone exception occurred with the 150 mg/d dose of pregabalin through 12 weeks, where improvements over placebo appeared evident but did not reach the

	PB0 (N = 485)		PGB 150 (N = 251)		PGB 300 (N = 318)		PGB 600 (N = 159)		PGB FLEX (N = 188)	
Characteristic	- NeP conmeds	+ NeP conmeds	- NeP conmeds	+ NeP conmeds	- NeP conmeds	+ NeP conmeds	- NeP conmeds	+ NeP conmeds	- NeP conmeds	+ NeP conmeds
n (%)	344 (70.9)	141 (29.1)	150 (59.8)	101 (40.2)	208 (65.4)	110 (34.6)	114 (71.7)	45 (28.3)	160 (85.1)	28 (14.9)
Gender, n Male Female	190 154	59 82	70 80	47 54	99 109	53 57	53 61	23 22	85 75	15 13
Mean age, years	69.7	70.2	70.5	71.1	71.3	72.1	68.0	68.3	67.2	67.6
Baseline pain, mean (SD)	6.5 (1.5)	6.9 (1.6)	6.5 (1.6)	6.7 (1.8)	6.7 (1.5)	6.6 (1.5)	6.6 (1.6)	6.5 (1.5)	6.5 (1.6)	7.0 (1.4)
Baseline PRSI, mean (SD)	4.5 (2.6)	4.9 (2.5)	4.6 (2.6)	4.5 (2.5)	4.7 (2.6)	4.7 (2.3)	4.8 (2.4)	4.9 (2.4)	4.6 (2.5)	5.0 (2.4)

Table 2. Patient demographics and baseline characteristics in the 7 PHN trials.

conmeds = concomitant medications; FLEX = flexible dosing; NeP = neuropathic pain; PBO = placebo; PGB = pregabalin; PRSI = pain-related sleep interference; SD = standard deviation.



level of statistical significance (Fig. 1F). Notably, no significant differences were noted in the extent of pain when comparing patients in the - and + concomitant NeP medications groups. This was true for all treatment arms through 4, 8, and 12 weeks (Table 3).

Changes in PRSI scores were also examined in patients in the - and + concomitant NeP medications groups. Again, all doses of pregabalin significantly im-

т	N D I		- NeP conmeds vs + NeP conmeds				
Treatment	- NeP conmeds, n	+ NeP conmeds, n	LS mean difference (SE)	95% CI	P-value		
4 weeks					- ·		
РВО	339	138	0.14 (0.15)	(-0.16, 0.44)	0.36		
PGB 150 mg/d	149	101	-0.03 (0.19)	(-0.41, 0.34)	0.87		
PGB 300 mg/d	203	108	0.24 (0.18)	(-0.11, 0.59)	0.18		
PGB 600 mg/d	112	42	0.01 (0.27)	(-0.53, 0.55)	0.97		
PGB flexibleb	158	28	-0.37 (0.31)	(-0.98, 0.24)	0.23		
8 weeks ^c		·	- ·				
РВО	223	83	0.17 (0.22)	(-0.27, 0.60)	0.46		
PGB 150 mg/d	93	75	0.13 (0.26)	(-0.37, 0.64)	0.60		
PGB 300 mg/d	143	87	0.30 (0.23)	(-0.16, 0.75)	0.20		
PGB 600 mg/d	112	42	0.06 (0.31)	(-0.55, 0.67)	0.85		
12 weeks ^c			·	÷			
РВО	76	33	0.21 (0.41)	(-0.59, 1.01)	0.61		
PGB 150 mg/d	53	34	0.27 (0.41)	(-0.55, 1.08)	0.52		
PGB 300 mg/d	88	36	-0.03 (0.39)	(-0.80, 0.75)	0.95		
PGB 600 mg/d	70	26	-0.27 (0.46)	(-1.17, 0.64)	0.56		

Table 3. Effect of concomitant NeP medications on pregabalin-mediated pain relief in patients with PHN.^a

^a Change from baseline; scores range from 0 = no pain to 10 = worst possible pain.

^b Indicates flexible dosing of 150 – 600 mg/d.

^c Analysis of FLEX dosing arm was not performed due to a low number of patients in the + NeP conmeds group at weeks 8 (n = 4) and 12 (n = 3). Conmeds = concomitant medications; FLEX = flexible; LS = least squares; NeP = neuropathic pain; PBO = placebo; PGB = pregabalin; PHN = postherpetic neuralgia; SE = standard error.

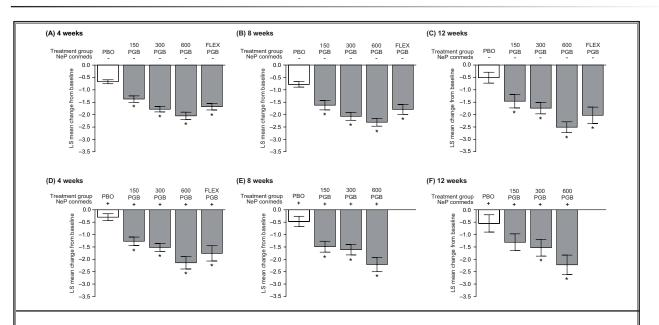


Fig. 2. Pregabalin-mediated improvements in PRSI compared with placebo among PHN patients who did not receive concomitant neuropathic pain medications (A-C) and patients who received concomitant neuropathic pain medications (D-F). Scores range from 0 = pain did not interfere with sleep to 10 = pain completely interfered with sleep. Data shown are least squares mean \pm standard error. Conmeds = concomitant medications; FLEX = flexible dose 150 - 600 mg/d; LS = least squares; NeP = neuropathic pain; PBO = placebo; PGB = pregabalin. *All P < 0.001 (A), all P < 0.001 (B), all P < 0.004 (C), all P < 0.001 (D), all P < 0.001 (E), and all P < 0.035 (F) versus placebo. Insufficient numbers of patients received concomitant neuropathic pain medications to analyze the pregabalin FLEX group at weeks 8 (n = 4) and 12 (n = 3).

Treatment	- NeP	+ NeP	- NeP conmeds vs + NeP conmeds				
Ireatment	conmeds, n	conmeds, n	LS mean difference (SE) ^b	95% CI	<i>P</i> -value		
4 weeks							
РВО	340	137	0.37 (0.16)	(0.06, 0.68)	0.02		
PGB 150 mg/d	149	101	0.10 (0.20)	(-0.29, 0.49)	0.60		
PGB 300 mg/d	203	108	0.26 (0.19)	(-0.11, 0.62)	0.17		
PGB 600 mg/d	112	42	-0.08 (0.29)	(-0.65, 0.48)	0.77		
PGB FLEX ^b	158	28	-0.07 (0.33)	(-0.71, 0.57)	0.83		
8 weeks ^c							
РВО	223	83	0.31 (0.23)	(-0.15, 0.76)	0.19		
PGB 150 mg/d	93	75	0.13 (0.27)	(-0.39, 0.65)	0.63		
PGB 300 mg/d	143	87	0.46 (0.24)	(-0.01, 0.93)	0.06		
PGB 600 mg/d	112	42	0.09 (0.32)	(-0.54, 0.73)	0.77		
12 weeks ^c			· · · · · ·				
PBO	76	33	-0.04 (0.39)	(-0.81, 0.72)	0.91		
PGB 150 mg/d	53	34	0.15 (0.40)	(-0.63, 0.93)	0.71		
PGB 300 mg/d	88	36	0.21 (0.37)	(-0.52, 0.94)	0.57		
PGB 600 mg/d	70	26	0.29 (0.45)	(-0.59, 1.17)	0.51		

Table 4. Effect of concomitant NeP medications on pregabalin-mediated improvements in PRSI in patients with PHN.ª

^a Change from baseline; scores range from 0 = pain did not interfere with sleep to 10 = pain completely interfered with sleep.

^b Indicates flexible dosing of 150 -600 mg/d.

^c Analysis of FLEX dosing arm was not performed due to small number of patients in the + NeP conmeds group at weeks 8 (n = 4) and 12 (n = 3). conmeds = concomitant medications; FLEX = flexible; LS = least squares; NeP = neuropathic pain; PBO = placebo; PGB = pregabalin; PRSI = pain-related sleep interference; SE = standard error.

proved mean scores compared with placebo through 4, 8, and 12 weeks of treatment in the - concomitant NeP medications group (Fig. 2A-C). Similar results were evident in the + concomitant NeP medications groups through 4 and 8 weeks (Fig. 2D-E). However, only the pregabalin 300 mg/d and 600 mg/d doses significantly improved PRSI scores compared with placebo through 12 weeks (Fig. 2F). The 150 mg/d dose trended toward improvement but did not reach the level of significance due to the large standard deviation associated with the data. The extent of pregabalin-mediated improvements in PRSI scores were not significantly different between the - and + concomitant NeP medications groups (Table 4).

Results of the pain and PRSI sensitivity analyses, taking into account the duration of concomitant NeP medication treatment, were similar to those of the primary analyses (data not shown). Slight differences were observed in the magnitude of treatment effects between groups due to a few patients being re-classified (from the + concomitant NeP medications group to the - concomitant NeP medications group) as a result of their having received concomitant treatment for < 7 days (see Methods for details). The number of patients changing classification from the + concomitant NeP medications group to the - concomitant NeP medications group was 30 for placebo and 24, 32, 5, and 10 for 150 mg/d-, 300 mg/d-, 600 mg/d-, and flexible pregabalin, respectively. Despite these minor differences, the overall direction and statistical significance of the comparisons were the same as the primary analyses with the following exception. In the PRSI sensitivity analyses, comparisons between the - and + concomitant NeP medications groups were no longer significant among patients receiving placebo through 4 weeks (*P* = 0.0871).

Efficacy in SCI-NeP Studies

Overall, 347 patients were included in the SCI-NeP analysis and the percentage of patients who received concomitant NeP medications was 43% in the placebo treatment arm and 40% in the pregabalin arm. Patient demographics were similar between the - and + concomitant NeP medications groups in each treatment arm (Table 5).

Pregabalin significantly reduced pain scores compared with placebo through 12 weeks in both the - concomitant NeP medications (Fig. 3A) and + concomitant NeP medications (Fig. 3B) groups. Pain scores were slightly less improved among pregabalin treated SCI-

	Placebo (N = 173)	Pregabalin (N = 174)		
Characteristic	- NeP conmeds	+ NeP conmeds	- NeP conmeds	+ NeP conmeds	
n (%)	98 (56.7)	75 (43.4)	105 (60.3)	69 (39.7)	
Gender, n Male Female	83 15	61 14	84 21	54 15	
Age, mean years	45.7	49.1	47.6	48.2	
Baseline pain, mean (SD)	6.4 (1.4)	6.9 (1.4)	6.3 (1.3)	6.8 (1.4)	
Baseline PRSI, mean (SD)	5.0 (2.4)	5.2 (2.3)	4.7 (2.5)	4.6 (2.6)	

Table 5. Patient demographics and baseline characteristics in the 2 SCI-NeP trials.

conmeds = concomitant medications (includes opioids, tramadol, antiepileptic drugs, tricyclic antidepressants, and serotonin-norepinephrine reuptake inhibitors; NeP = neuropathic pain; PRSI = pain-related sleep interference; SCI-spinal cord injury; SD = standard deviation.

NeP patients in the + concomitant NeP medications group compared to the - concomitant NeP medications group (P = 0.03) (Table 6). Pregabalin also significantly reduced PRSI scores compared with placebo through 12 weeks in both the - concomitant NeP medications (Fig. 4A) and + concomitant NeP medications (Fig. 4B) groups and the extent of pregabalin-mediated relief was unaffected by the use of concomitant NeP medications (Table 6).

Results of the sensitivity analyses, taking into account the duration of concomitant NeP medication treatment, were similar to those of the primary analyses. Only slight differences were observed in the magnitude of treatment effects between groups, but the overall direction and statistical significance of these effects were unchanged for both the pain and PRSI analyses (data not shown). The number of patients changing classification from the + concomitant NeP medications group to the - concomitant NeP medications group was 15 for placebo and 7 for flexible pregabalin, respectively.

Safety in the Combined PHN and SCI-NeP Studies

Nine types of treatment-emer-

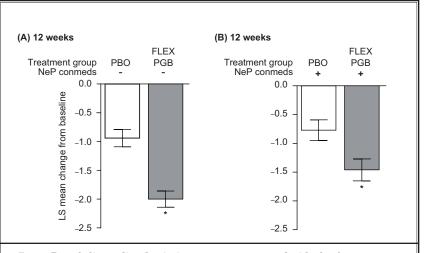


Fig. 3. Pregabalin-mediated pain improvements compared with placebo among SCI patients who did not receive concomitant neuropathic pain medications (A) and patients who received neuropathic pain medications (B). Scores range from 0 = no pain to 10 = worst possible pain. Data shown are least squares mean \pm standard error. Conmeds = concomitant medications; FLEX = flexible dose 150 -600 mg/d; LS = least squares; NeP = neuropathic pain; PBO = placebo; PGB = pregabalin. *P < 0.001 (A) and P = 0.009 (B) versus placebo.

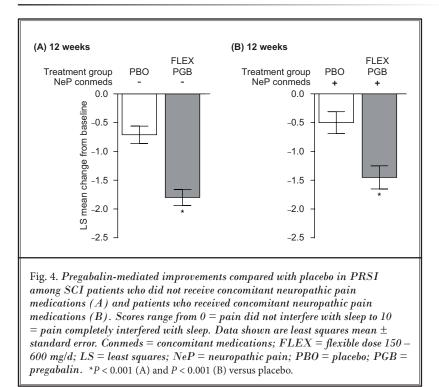
gent AEs (TEAEs) were reported with weighted incidence rate of $\geq 5\%$ in either the placebo or pregabalin (all doses combined) treatment arms in the - concomitant NeP medications group (Table 7). Of these, 8 types (constipation, dizziness, dry mouth, fatigue, peripheral edema, somnolence, vision blurred, and weight increased) had a risk difference for pregabalin compared with placebo for which the lower limit of the 95% CI was > 0%. The AEs with the highest risk difference were dizziness (17.7%) and somnolence (15.5%).

The profile of TEAEs was similar in the + concomitant NeP medications group (Table 7). Four types of AEs (dizziness, dry mouth, peripheral edema, and somnolence), with weighted incidence rate of \geq 5% in either the place-

bo or pregabalin treatment arms, had a risk difference for pregabalin compared with placebo for which the lower limit of the 95% CI was > 0%. The AEs with the highest risk difference were somnolence (12.1%), peripheral edema (7.2%), and dizziness (7.4%).

Discussion

The severity of pain and the presence of other comorbidities commonly results in a situation where patients with NeP receive multiple treatments simultaneously. However, some difficulties are associated with this approach. It may be difficult, for example, to assess the efficacy of a particular agent because the use of concomitant NeP treat-



ments may mask the effects of the treatment of interest. Additionally, the potential for drug-drug interactions exists that may diminish the efficacy of one or more of the agents or result in serious adverse safety and tolerability issues.

Our study examined the efficacy of pregabalin in the context of the use of concomitant NeP mediations. Therapeutic response to pregabalin was evident compared with placebo in patients who were receiving concomitant NeP medications. This shows that there was no "floor effect" present, whereby the use of other medications could potentially mask the effects of pregabalin. Not only was a therapeutic response to pregabalin evident in patients receiving concomitant NeP medications, but the magnitude of this response for both pain and PRSI was generally unaffected by the use of concomitant NeP medications. Pain scores were slightly less improved among pregabalin treated SCI-NeP patients in the + concomitant NeP medications group compared to the - concomitant NeP medications group, though this difference was small and not evident in analyses of PRSI scores in these patients. Further no effects of concomitant NeP medications were observed in the analyses of pain and

Table 6. Effect of concomitant NeP medications on pregabalin-mediated improvements in pain and PRSI in SCI-NeP patients.

Treatment	N-D l		- NeP conmeds vs + NeP conmeds			
	- NeP conmeds, n	+ NeP conmeds, n	LS mean difference (SE)	95% CI	P-value	
Pain ^a						
PBO PGB FLEX ^b	97 105	75 69	0.17 (0.24) 0.54 (0.24)	(-0.30, 0.63) (0.07, 1.00)	0.48 0.03	
PRSI ^c						
PBO PGB FLEX ^b	96 105	74 69	0.20 (0.24) 0.35 (0.24)	(-0.27, 0.68) (-0.13, 0.83)	0.40 0.15	

^a Pain scores range from 0 = no pain to 10 = worst possible pain.

^b Indicates flexible dosing of 150 – 600 mg/d.

^c PRSI scores range from 0 = pain did not interfere with sleep to 10 = pain completely interfered with sleep.

conmeds = concomitant medications; FLEX = flexible; LS = least squares; NeP = neuropathic pain; PBO = placebo; PGB = pregabalin; PRSI = pain-related sleep interference; SCI = spinal cord injury; SE = standard error.

	- NeP conmeds				+ NeP conmeds			
Adverse event	Pregabalin	Placebo	Risk difference	95% CI	Pregabalin	Placebo	Risk difference	95% CI
Constipation	5.3	3.0	2.3	(0.0, 4.6)	7.5	5.8	1.7	(-2.6, 6.0)
Diarrhea	-	-	-	-	5.6	3.0	2.6	(-0.8, 6.0)
Dizziness	24.9	7.2	17.7	(13.6, 21.8)	19.3	12.0	7.4	(1.2, 13.5)
Dry mouth	8.8	4.6	4.2	(1.3, 7.2)	6.8	1.9	4.9	(1.5, 8.2)
Fatigue	5.3	2.7	2.6	(0.3, 4.9)	6.1	5.8	0.2	(-3.9, 4.3)
Headache	6.7	5.4	1.3	(-1.5, 4.2)	6.3	6.3	0.1	(-4.2, 4.3)
Peripheral edema	7.9	2.6	5.3	(2.7, 7.8)	9.8	2.6	7.2	(3.3, 11.0)
Somnolence	19.2	3.8	15.5	(12.1, 18.9)	22.0	10.0	12.1	(6.1, 18.0)
Vision blurred	6.3	2.1	4.2	(1.9, 6.4)	-	-	-	-
Weight increased	5.9	1.5	4.4	(2.4, 6.5)	-	-	-	-
Urinary tract infection	-	-	-	-	4.0	5.2	-1.1	(-4.7, 2.5)

Table 7. Occurrence (% of patients) of treatment-emergent adverse events.^a

^a Only events with weighted incidence rate of \geq 5% of patients, in either the placebo or pregabalin (all doses combined) treatment arm, are shown. conmeds = concomitant medication.

Risk differences with a lower 95% CI > 0% are in bold.

PRSI scores in patients with PHN. These analyses were based on a + concomitant NeP medications group that included all patients who had taken at least one dose of concomitant NeP medication regardless of duration. Sensitivity analyses, however, taking into account duration of concomitant NeP treatment, supported the primary analyses and further demonstrated that the use of concomitant NeP medications has little effect on therapeutic response to pregabalin.

Our study also examined the safety of pregabalin in the context of the use of concomitant NeP medications. For most common AEs, the risk difference (pregabalin versus placebo) was not increased among patients who received concomitant NeP medications compared with the risk difference among patients who did not receive concomitant NeP medications and was notably lower in some cases (e.g., dizziness). This may be, in part, because patients in the placebo + concomitant NeP medications group received medications with an intrinsic risk for AEs as opposed to patients in the placebo - concomitant NeP medications group. For example, the percentage of patients experiencing dizziness and somnolence was increased by 5% - 6% in the placebo + concomitant NeP medications group compared with the placebo - NeP concomitant medications group (Table 7). Overall, our data suggest that the use of concomitant NeP medications does not increase the risk of AEs commonly associated with pregabalin. An exception to this may be the risk of peripheral edema, which was somewhat higher in patients receiving concomitant NeP medications (7.2%) compared with those who did not receive concomitant NeP medications (5.3%).

Our findings have several practical implications. First, the data demonstrate that pregabalin may have a benefit in some patients who exhibit at least moderate levels of pain despite currently receiving other treatment for NeP. In both the PHN and SCI-NeP cohorts, patients were required to have a pain score of > 4 (on a scale from 0 to 10) to be eligible for inclusion in their respective clinical trial. Our findings also suggest that physicians may keep patients on their current NeP medications, if they so desire, when introducing pregabalin to the treatment regimen, since the response to pregabalin is not diminished by concomitant NeP medications. Since there was little difference in the magnitude of therapeutic response to pregabalin in the absence and presence of concomitant NeP medications, our findings add to the current uncertainty of the value of combination therapy in the treatment of NeP (10). For example, a trial comparing high-dose pregabalin (600 mg/d) and high-dose duloxetine (120 mg/d) to a combination of pregabalin 300 mg/d + duloxetine 60 mg/d in patients with pDPN demonstrated that this low-dose combination therapy, though well tolerated, was no more effective than either monotherapy (28).

The original trials of pregabalin were not powered to examine the effects of concomitant NeP medications. Indeed, our analysis was limited in that there were not enough PHN patients receiving concomitant NeP medications in the flexible-dose pregabalin arm to analyze their effects through 8 and 12 weeks. Additionally, though the magnitude of therapeutic response of pregabalin was unaffected by the use of concomitant NeP medications, the current study did not address the possibility that these medications affect the timing of response to pregabalin. PHN patients were analyzed through 4, 8, and 12 weeks and SCI-NeP patients were analyzed through 12 weeks. The onset of response to pregabalin, however, can occur within 2 days of initiating treatment (28-32). One study in SCI-NeP patients demonstrated that concomitant NeP medications did not affect timing of response to pregabalin over the first 13 days of treatment (29).

Our findings were consistent in 2 different types of NeP: PHN, which is a classical peripheral NeP, and SCI-NeP, which is classified as central NeP. This is encouraging when attempting to extrapolate our findings to other NeP conditions such as pDPN. However, factors inherent to other NeP patient populations such as indication-specific comorbidities and other variables may confound such extrapolation, and care should be taken when attempting to do so. Despite these limitations the data presented here demonstrate that the therapeutic response to pregabalin for the treatment of NeP is largely unaffected by the concurrent use of other NeP medications.

ACKNOWLEDGMENTS

Author Contributions

All authors had full access to the data described herein, contributed to the interpretation of data, re-

5.

vised the work for important intellectual content, approved the final version of the manuscript, and agree to be accountable for all aspects of the manuscript. In addition, BP, MA, and EW designed and/or performed the statistical analyses.

Funding/Support

The original studies from which the data were derived were sponsored by Pfizer Inc. and correspond to level 6 of the Pain Physician guidelines. Medical writing support was provided by Matt Soulsby, PhD, CMPP, of Engage Scientific Solutions and was funded by Pfizer Inc. Support consisted of the development of various manuscript versions at the specific direction of all authors, formatting of tables and figures, grammatical editing of the manuscript, formatting the manuscript per journal requirements, and aid in submission of the manuscript.

Conflict of Interest

BP, MA, and EW are full-time employees of and own stock in Pfizer Inc. The Anesthesiology Unit of the University of Western Australia, but not SAS personally, has received research and travel funding, and speaking and consulting honoraria, from bioCSL, Eli Lilly, Grunenthal, iXBiopharma, Janssen, Mundipharma, Pfizer, and Phosphagenics within the last 5 years. None of the authors received any reimbursement or honorarium with respect to development of this manuscript. The sponsor provided full access to data for all authors and did not play a role in the journal selection process.

REFERENCES

- International Association for the Study of Pain Taxonomy [online]. Available at: www.iasp-pain.org/Taxonomy Accessed July 8, 2015.
- 2. Vranken JH. Mechanisms and treatment of neuropathic pain. *Cent Nerv Syst Agents Med Chem* 2009; 9:71-78.
- Vinik A. The approach to the management of the patient with neuropathic 6. pain. The Journal of Clinical Endocrinology & Metabolism 2010; 95:4802-4811.
- Finnerup NB, Attal N, Haroutounian S, 7. McNicol E, Baron R, Dworkin RH, Gilron I, Haanpaa M, Hansson P, Jensen TS, Kamerman PR, Lund K, Moore A, Raja SN, Rice AS, Rowbotham M, Sena E, Siddall P, Smith BH, Wallace M. Pharmacother-8.

apy for neuropathic pain in adults: A systematic review and meta-analysis. *Lancet Neurol* 2015; 14:162-173.

- Widerstrom-Noga EG, Felipe-Cuervo E, Yezierski RP. Chronic pain after spinal injury: Interference with sleep and daily activities. Arch Phys Med Rehabil 2001; 82:1571-1577.
- Nicholson B, Verma S. Comorbidities in chronic neuropathic pain. *Pain Med* 2004; 5:S9-S27.
- McDermott AM, Toelle TR, Rowbotham DJ, Schaefer CP, Dukes EM. The burden of neuropathic pain: Results from a cross-sectional survey. *Eur J Pain* 2006; 10:127-135.
- Doth AH, Hansson PT, Jensen MP, Taylor

RS. The burden of neuropathic pain: A systematic review and meta-analysis of health utilities. *Pain* 2010; 149:338-344.

- Cohen SP, Mao J. Neuropathic pain: Mechanisms and their clinical implications. BMJ 2014; 348:f7656.
- Eisenberg E, Suzan E. Drug combinations in the treatment of neuropathic pain. Curr Pain Headache Rep 2014; 18:463.
- Dworkin RH, O'Connor AB, Backonja M, Farrar JT, Finnerup NB, Jensen TS, Kalso EA, Loeser JD, Miaskowski C, Nurmikko TJ, Portenoy RK, Rice ASC, Stacey BR, Treede R-D, Turk DC, Wallace MS. Pharmacologic management of neuropathic pain: Evidence-based recom-

mendations. Pain 2007; 132:237-251.

- Attal N, Cruccu G, Baron R, Haanpää M, Hansson P, Jensen TS, Nurmikko T. EFNS guidelines on the pharmacological treatment of neuropathic pain: 2010 revision. European Journal of Neurology 2010; 17:e1113-e1188.
- Bril V, England J, Franklin GM, Backonja M, Cohen J, Del Toro D, Feldman E, Iverson DJ, Perkins B, Russell JW, Zochodne D. Evidence-based guideline: Treatment of painful diabetic neuropathy: Report of the American Academy of Neurology, the American Association of Neuromuscular and Electrodiagnostic Medicine, and the American Academy of Physical Medicine and Rehabilitation. Neurology 2011; 76:1758-1765.
- 14. Pfizer. Lyrica US prescribing information.
- Dooley DJ, Taylor CP, Donevan S, Feltner D. Ca2+ channel alpha2delta ligands: novel modulators of neurotransmission. Trends in Pharmacological Sciences 2007; 28:75-82.
- 16. Taylor CP, Angelotti T, Fauman E. Pharmacology and mechanism of action of pregabalin: The calcium channel alpha2delta (alpha2-delta) subunit as a target for antiepileptic drug discovery. *Epilepsy Research* 2007; 73:137-150.
- Bockbrader HN, Wesche D, Miller R, Chapel S, Janiczek N, Burger P. A comparison of the pharmacokinetics and pharmacodynamics of pregabalin and gabapentin. *Clin Pharmacokinet* 2010; 49:661-669.
- Juhn MS, Parsons B, Varvara R, Sadosky A. Pregabalin for painful diabetic peripheral neuropathy: Strategies for dosing, monotherapy vs. combination therapy, treatment-refractory patients, and adverse events. Current Medical Research and Opinion 2015; 31:1017-1026.
- 19. Study 1008-030. Data on file, Pfizer Inc.

- Dworkin RH, Corbin AE, Young JP, Jr., Sharma U, LaMoreaux L, Bockbrader H, Garofalo EA, Poole RM. Pregabalin for the treatment of postherpetic neuralgia: A randomized, placebo-controlled trial. *Neurology* 2003; 60:1274-1283.
- Sabatowski R, Gálvez R, Cherry DA, Jacquot F, Vincent E, Maisonobe P, Versavel M. Pregabalin reduces pain and improves sleep and mood disturbances in patients with post-herpetic neuralgia: Results of a randomised, placebo-controlled clinical trial. *Pain* 2004; 109:26-35.
- Freynhagen R, Strojek K, Griesing T, Whalen E, Balkenohl M. Efficacy of pregabalin in neuropathic pain evaluated in a 12-week, randomised, double-blind, multicentre, placebo-controlled trial of flexible- and fixed-dose regimens. *Pain* 2005; 115:254-263.
- 23. Siddall PJ, Cousins MJ, Otte A, Griesing T, Chambers R, Murphy TK. Pregabalin in central neuropathic pain associated with spinal cord injury: A placebocontrolled trial. *Neurology* 2006; 67:1792-1800.
- 24. van Seventer R, Feister HA, Young JP, Jr., Stoker M, Versavel M, Rigaudy L. Efficacy and tolerability of twice-daily pregabalin for treating pain and related sleep interference in postherpetic neuralgia: A 13-week, randomized trial. Current Medical Research and Opinion 2006; 22:375-384.
- 25. Stacey BR, Barrett JA, Whalen E, Phillips KF, Rowbotham MC. Pregabalin for postherpetic neuralgia: Placebo-controlled trial of fixed and flexible dosing regimens on allodynia and time to onset of pain relief. J Pain 2008; 9:1006-1017.
- Guan Y, Ding X, Cheng Y, Fan D, Tan L, Wang Y, Zhao Z, Hong Z, Zhou D, Pan X, Chen S, Martin A, Tang H, Cui L. Efficacy of pregabalin for peripheral neuro-

pathic pain: Results of an 8-week, flexible-dose, double-blind, placebo-controlled study conducted in China. *Clin Ther* 2011; 33:159-166.

- Cardenas DD, Nieshoff EC, Suda K, Goto S, Sanin L, Kaneko T, Sporn J, Parsons B, Soulsby M, Yang R, Whalen E, Scavone JM, Suzuki MM, Knapp LE. A randomized trial of pregabalin in patients with neuropathic pain due to spinal cord injury. *Neurology* 2013; 80:533-539.
- Tesfaye S, Wilhelm S, Lledo A, Schacht A, Tolle T, Bouhassira D, Cruccu G, Skljarevski V, Freynhagen R. Duloxetine and pregabalin: High-dose monotherapy or their combination? The "COMBO-DN study" – a multinational, randomized, double-blind, parallel-group study in patients with diabetic peripheral neuropathic pain. *Pain* 2013; 154:2616-2625.
- 29. Sharma U, Griesing T, Emir B, Young JP, Jr. Time to onset of neuropathic pain reduction: A retrospective analysis of data from nine controlled trials of pregabalin for painful diabetic peripheral neuropathy and postherpetic neuralgia. Am J Ther 2010; 17:577-585.
- 30. Parsons B, Emir B, Knapp L. Examining the time to improvement of sleep interference with pregabalin in patients with painful diabetic peripheral neuropathy and postherpetic neuralgia. Am J Ther 2015; 22:257-268.
- Arnold LM, Emir B, Pauer L, Resnick M, Clair A. Time to improvement of pain and sleep quality in clinical trials of pregabalin for the treatment of fibromyalgia. *Pain Med* 2015; 16:176-185.
- Cardenas DD, Emir B, Parsons B. Examining the time to therapeutic effect of pregabalin in spinal cord injury patients with neuropathic pain. *Clin Ther* 2015; 37:1080-1090.